

HCS Cabinet Catalog - Contents

Contents	Page No.
General Section	
HCS Company Profile	4-5
HCS DataLine™ Cabinets	6-7
DoubleSafe™ Quality Program	8-9
Century™ Lifetime Warranty	10-11
HCS Support, Installation and Training Program	12-13
BOYDAK HOLDİNG A.Ş. and HES Kablo	14-15

SECTION A: Wall Mount Cabinets

DataLine 20	
600x450 Wall Mount Cabinets	16-19
600x560 Wall Mount Cabinets	20-23
600x(450+150) Double-Sectioned Wall Mount Cabinets	24-27

DataLine 21	
SOHO Wall Mount Cabinets	28-31
SOHO 10" Wall Mount Cabinets	32-35

SECTION B: Free Standing Cabinets

DataLine 10	
600x600 Free Standing Cabinets	36-39
600x800 Free Standing Cabinets	40-43
600x1000 Free Standing Cabinets	44-47
800x600 Free Standing Cabinets	48-51
800x800 Free Standing Cabinets	52-55
800x1000 Free Standing Cabinets	56-59

SECTION C: Server Cabinets

DataLine 10	
600x1000 Server Cabinets	50-63
600x1200 Server Cabinets	64-68
800x1000 Server Cabinets	68-71
800x1200 Server Cabinets	72-75

SECTION D: Accessories

Accessories	76-85
Index	87-92

HCS Company Profile

HCS - HES Cabling Systems

HCS, established in 2000, part of HES Kablo and Boydak Holding, is the only Turkish manufacturer and supplier of complete state-of-the-art cabling systems for local area networks and a well-known brand among LAN cabling users all over the world.

HCS products and solutions are designed to provide long-lasting, future-proof cabling systems, backed with the HCS unique Century Lifetime Warranty, which covers both components and performance.

HCS, with its headquarters in Istanbul and with branches all over Turkey, is geared to provide true, up-to-date technical assistance in the design, selection and installation of local area networks.

The high level of Turkish content, combined with the latest West-European and North-American know-how, technology and machinery, provide the best cost/performance ratio in the European market, beyond any competition.

HCS experts are trained to provide true technical advice and assistance for LAN cabling designers, installers and end-users. The mission of HCS marketing engineers is to provide a full range of cabling options, from which the customer can select the optimal solution for his specific need.

After 12 years of activity HCS has become the number 1 supplier of cabling systems in Turkey, and a major OEM suppliers for some of the leading cabling providers in Europe.









Concept

The HCS concept is based on one major goal: Provide total customer satisfaction for the entire lifetime of the cabling system.

For this purpose, all HCS components are designed and manufactured in full compliance with the most updated cabling standards and drafts, and tested rigorously, providing a fail-safe operation of the installed system.

HCS provides total network cabling solutions, based on innovative products for the transmission of voice, data and video-imaging signals.

HCS program includes a full range of Copper and Fiber Optics products, including backbone cables, horizontal cables, flexible terminated cords, connecting hardware, cabinets and other passive elements supporting all present cabling categories, including Category 3, 5e, 6, 6A, 7, 7A and also 1200MHz cables.

All products and services exceed all recognized industry standards and drafts, including, IEC 61156 (all parts), ANSI/TIA-568-C (all parts), CENELEC EN 50173 & EN50228 (all parts) and ISO/IEC 11801.

Why Purchase HCS?

Major key benefits offered by HES Cabling Systems:

- ✓ Century™ Lifetime Warranty providing the best possible warranty program.
- ✓ Highly competitive price and outstanding cost/performance ratio.
- ✓ Fully verified components by independent test facilities ensuring highest and constant quality.
- ✓ Turkish made components Duty-free and low cost of delivery.
- ✓ DoubleSafe™ Quality Assurance Program ensuring lowest rejection rate.
- ✓ The one and only Turkish manufacturer of state-of-the-art LAN Cabling Systems, based on European know-how, machinery and technology.
- ✓ 24 hours Technical Support in Turkish and English.
- ✓ Ergonomic components, tools and accessories for fast and easy installation.
- \checkmark Technical literature, catalogs and specifications printed in English and Turkish.
- ✓ All components available in local stocks, ensuring fast and reliable deliveries and service.
- ✓ HCS is a part of HES Cables & the BOYDAK Group, Turkey's largest industrial group.
- $\ensuremath{\checkmark}$ OEM and custom production and marking available upon request









HCS Cabinets & Racks

HCS Cabinets & Racks

HCS DataLine™ series includes a wide range of high quality racks, cabinets and enclosures, specially designed for structured premise cabling in local area networks (LANs), including distribution and equipment, cross connect cabinets and racks, splice boxes, climate control and many more components for both copper and fiber optic cabling systems.

HCS DataLine[™] cabinets and racks are used in data centers, telecommunications equipment rooms, and enterprise cabling applications.

Our extensive program included a wide range of cabinet types, sizes, shapes, configurations & colors, aimed to support various power, cooling, space and cable management challenges, enabling reduced energy consumption, enhanced network reliability, and optimized space utilization.








HCS DataLine™ Cabinets

HCS provides both Standard off-the-shelf products as well as Custom-made products based on specific customer demand.

Hot air containment features optimize thermal performance, reducing energy costs and improving system availability.

Innovative cable management features protect and organize cabling to enhance network reliability and reduce operational costs. Modular design and compatibility with all HCS networking products provides a comprehensive and aesthetic infrastructure solution with simple options for system upgrades.

HCS DataLine™ cabinets and racks provide integrated physical infrastructure solutions for server, storage, and network devices that offer superior performance, reliability, and scalability.



HCS DoubleSafe™ Quality Program

Our Motto: Good Products = Happy Customers

The DoubleSafeTM Program combines HCS state-of-the-art QA system with the best warranty in the industry, The CenturyTM Lifetime Warranty .

This unique combination ensures that any properly installed and maintained HCS network will not only exceed all standard requirements and pass the autotest in the first trial - but it will also continue to exceed the original requirements with no time limitation.

The transmission properties of all HES Cabling Systems and their ability to support all present application are warranted for lifetime.

This unprecedented warranty is based on high performance components designed by experts, installed and maintained by HCS certified installers.

Being a part of the BOYDAK Group - one of Turkey's largest corporations, the HCS is backed by a large enterprise with manufacturing sites, R&D centers and sales offices all over Turkey.

The main manufacturing and development center in Kayseri is ISO 9001 certified.



HCS strategic distribution partners deliver HCS systems to installers and resellers all over Turkey, so when you choose HCS, you choose a partner who can design, install and service your networks anywhere in Turkey.

The quality of the HCS components is assured by the personal responsibility of each and every team member, being personally responsible for the quality of its own work and having the authority to control it.



HCS is driven by a deep commitment to quality, as reflected in ISO 9001, ISO 9002 and ISO 14001

HCS is guided by 3 cornerstones:

✓ To be a market-driven, cost effective producer of high-quality, innovative products providing the needs of the world telecommunications market.

✓ To accomplish this through a process of ongoing improvements driven by the HCS people working together to realize their individual potential and the potential of all HES and HCS resources.

✓ To consistently demonstrate superior services to our customers and to contribute to the success and the growth of HCS.

HCS is committed to supply state of the art, quality products with guaranteed performance levels which not only meet but exceed international standards.

HCS products are designed to minimize environmental impact by the use of materials and construction that facilitate long life, re-use, recycling and responsible disposal at the end of their life, as defined by ISO/EN 14001.

Accreditation to the ISO 9001 standard together with the "Total Quality" manufacturing and business excellence program are used to assure a total satisfaction of the HCS clients and trouble-free operation of the HES Cabling Systems for long and successful years.



HCS Century™ Lifetime Warranty



Lifetime Warranty Coverage

Component Warranty

All HCS components are warranted to be free from manufacturing defects in material or workmanship, under normal and proper use, subject to the terms & conditions of the HCS Component Warranty.

System Performance Warranty

All HCS channels and permanent links are warranted to comply with the category the system is certified to, as indicated in the specific warranty.

Application Assurance Warranty

All HCS networks are warranted to be free from defects which prevent the operation of standards based applications and protocols for the category which the system is certified to, as detailed in the attached Supported Application Table.

HCS Definitions

An HCS Certified System is defined as follows:

All the system components must be HCS approved passive connectivity products. Any active equipment, public network interface, or terminal equipment are not covered by the HCS Lifetime Warranty.

The entire system must be installed and commissioned by an authorized HCS Certified Installer. Other installations are not covered by the HCS Lifetime Warranty.

All equipment used in the installation must be installed and tested in full compliance to the practices specified in the HCS Manuals, according to relevant standards and with full compliance with the registered category performance.

The entire system must be instaled according to the INCREMENTAL INSTALLTION & TESTING PROCEDURE, detailed below.

HCS Performance Commitment

In case a certified HCS channel fails to comply with any of the warranted parameters an HCS expert will evaluate the HCS responsibilities under this warranty and provide the remedies promised herein. Any such repair or replacement shall be warranted under the terms of this warranty. In case the failure is proved to be caused by an HCS component the rectification of the system will be made at no cost to the end user. HCS will supply or repair all components free of charge and pay the labor costs associated with system fault diagnosis and rectification.

The HCS Performance Commitment, The HCS Component Warranty, The HCS Performance Warranty and the HCS Application Asurance Quality are void in case the INCREMENTAL INSTALLATION & TESTING PROCEDURE is not followed & documented properly.

Waranty Limitations

- ✓ Only the repair or replacement of elements in a Certified HCS network by HCS or by its designated Certified Installer is provided under this warranty.
- ✓ This warranty is limited to the original and user for whom it was installed and is not transferable.
- ✓ This warranty is only applicable to the transmission properties and applications of the category, standard or draft standard to which the warranted channels or links were tested to, as indicated in the specific warranty. Updates, modifications and revisions of standarts puplished after the date of testing may not be retroactively applied to this warranty.
- ✓ This warranty is only applicable to Channels and Links that were tested & reported. Failed or non-tested Links or Channels are automatically excluted from the warranty. Channel warranty is not applicable to Link warranty and vise-versa.
- ✓ HCS makes on other representation or warranty of any other kind, expressed or implied with respect to the components sold hereunder, whether as to merchantability, fitness for a particular purpose or any other matter.
- Under no circumstances or conditions shall the HCS be liable or responsible for any claim of any buyer for costs, expenses, direct or consequential damages due to the use or misuse of the HCS products.
- ✓ This warranty does not cover failure of any HCS systems or components resulting from actions or events beyond the control of HCS including, without limitation, unauthorized or improper repairs, modifications, misuse, accidents, fire, water damage, and acts of God.
- ✓ This warranty does not include modular cords and terminated work-area cables.
- ✓ This warranty shall be expanded only to the extent required by applicable local law.
- ✓ The HCS sole liability relevant to the HCS Component Warranty is limited to the costs of the HCS components. HCS shall not be liable for any other cots, including but not limited to cots associated with components fault daignosis, rectifaction and installation lobar.

HCS Cabling Systems Supported Application													
Applications	Source	DataLink 100 CAT 5	DataLink 100e CAT 5e Class D	DataLink 250 CAT 6 Class E	DataLink 500A CAT 6A Class EA	DataLink 600 CAT 7 Class F	DataLink 1000 CAT 7A Class FA	DataLink 1200	62.5/125µ	50/125µ	DataLight 50/125µ OM3&OM4 MM FO	DataLight 9/125µ OS1 SM FO	DataLight 9/125µ OS2 SM FO
Token-Ring 4&16 Mbps	IEEE 802.5	YES	YES	YES	YES	YES	YES	YES	N/A	N/A	N/A	N/A	N/A
Token-Ring FO	IEEE 802.5j	N/A	N/A	N/A	N/A	N/A	N/A	N/A	YES	YES	YES	NO	NO
10BASE-T	IEEE 802.3j	YES	YES	YES	YES	YES	YES	YES	N/A	N/A	N/A	N/A	N/A
10BASE-F	IEEE 802.3j	N/A	N/A	N/A	N/A	N/A	N/A	N/A	YES	YES	YES	NO	NO
100BASE-TX	IEEE802.3u	YES	YES	YES	YES	YES	YES	YES	N/A	N/A	N/A	N/A	N/A
100BASE-T4	IEEE802.3u	YES	YES	YES	YES	YES	YES	YES	N/A	N/A	N/A	N/A	N/A
100BASE-FX	IEEE802.3u	N/A	N/A	N/A	N/A	N/A	N/A	N/A	YES	YES	YES	NO	NO
1000BASE-T	IEEE802.3ab	NO	YES	YES	YES	YES	YES	YES	N/A	N/A	N/A	N/A	N/A
1000BASE-F	IEEE802.3z	N/A	N/A	N/A	N/A	N/A	N/A	N/A	YES	YES	YES	YES	YES
1000BASE-TX	TIA/EIA-854	NO	NO	YES	YES	YES	YES	YES	N/A	N/A	N/A	N/A	N/A
10GBASE-T	IEEE802.3an	NO	NO	NO	YES	YES	YES	YES	N/A	N/A	N/A	N/A	N/A
40 GBASE-LR4	IEEE802.3ba	N/A	N/A	N/A	N/A	N/A	N/A	N/A	NO	NO	NO	YES	YES
40 GBASE-SR4	IEEE802.3ba	N/A	N/A	N/A	N/A	N/A	N/A	N/A	NO	NO	YES	NO	NO
40 GBASE-CR4	IEEE802.3ba	NO	NO	NO	NO	NO	NO	NO	N/A	N/A	N/A	N/A	N/A
40 GBASE-KR4	IEEE802.3ba	N/A	N/A	N/A	N/A	N/A	N/A	N/A	N/A	N/A	N/A	N/A	N/A
100GBASE-ER4	IEEE802.3ba	N/A	N/A	N/A	N/A	N/A	N/A	N/A	NO	NO	NO	NO	YES
100GBASE-LR4	IEEE802.3ba	N/A	N/A	N/A	N/A	N/A	N/A	N/A	NO	NO	NO	YES	YES
100GBASE-SR10	IEEE802.3ba	N/A	N/A	N/A	N/A	N/A	N/A	N/A	NO	NO	YES	NO	NO
100GBASE-CR10	IEEE802.3ba	NO	NO	NO	NO	NO	NO	NO	N/A	N/A	N/A	N/A	N/A
ATM PMD25.6 Mbps on TP	ATM Forum	YES	YES	YES	YES	YES	YES	YES	N/A	N/A	N/A	N/A	N/A
ATM PMD51.8 Mbps on TP	ATMForum	YES	YES	YES	YES	YES	YES	YES	N/A	N/A	N/A	N/A	N/A
ATM PMD155 Mbps on TP	ATMForum	YES	YES	YES	YES	YES	YES	YES	N/A	N/A	N/A	N/A	N/A
ATM PMD155 Mbps on MMF	ATMForum	N/A	N/A	N/A	N/A	N/A	N/A	N/A	YES	YES	YES	YES	YES
ATM PMD1.2 Gbps onMM/SMF	ATMForum	N/A	N/A	N/A	N/A	N/A	N/A	N/A	YES	YES	YES	YES	YES
ATM PMD2.5 Gbps onMM/SMF	ATMForum	N/A	N/A	N/A	N/A	N/A	N/A	N/A	YES	YES	YES	YES	YES
FDDI PMD	ANSIX3T9.5	N/A	N/A	N/A	N/A	N/A	N/A	N/A	YES	YES	YES	NO	NO
FDDI LCF PMD	ANSIX3.237	N/A	N/A	N/A	N/A	N/A	N/A	N/A	YES	YES	YES	NO	NO
FDDI SM PMD	ANSIX3.184	N/A	N/A	N/A	N/A	N/A	N/A	N/A	NO	NO	NO	YES	YES
FDDI TP-PMD	ANSIX3.263	YES	YES	YES	YES	YES	YES	YES	N/A	N/A	N/A	N/A	N/A

HCS INCREMENTAL INSTALLATION & TESTING PROCEDURE

Each and every HCS site shall be installed according to the INCREMENTAL INSTALLATION & TESTING PROCEDURE, as follows:

- **1.** In any new installation, first install 20-30 links, terminate them and test them as Permanent Links. In cases where the termination stage is done later, the installer shall temporarily terminate the links with HCS keystone jacks having the same Category as the horizontal cabe.
- 2. Review all the results carefully and verify that all parameters, including but not limited to RL & NEXT, pass with margins of 3 dB minimum over the standard requirements.
- **3.** If all results provide 3 dB minimum margin in all parameters you may continue the installation, installing 50 links at a time and testing at least 10% of links installed (5 links minimum in every 50 link batch).
- **4.** In case any link shows margins smaller than of 3 dB stop the installation and check for the reasson.

If you cannot find the reason please contact HCS for assistance.

The installation process must not continue until the source of problem is found and all results obtained are above the 3 dB minimum margin In any case of doubt, question or problem pls contact HCS headquarters for further instruction.

5. All the above pilot tests shall be saved properly, indicating all the relevant details, including time, date and site name, and shall be sent to HCS headquarters for inspection.

Support, Installation and Training Program

HCS service and support

Selecting HCS as the network supplier assures the best service and support available today.

An HCS certified installer will design, install and thoroughly test the system. All test results and documentations will be submitted to the HCS experts for evaluation. Upon approval, the HCS will issue the CenturyTM Lifetime Warranty Certificate that insures the performance of the system for its entire lifetime. HCS experts can also maintain all system moves, adds and changes, to ensure it operates as it should throughout the system's lifetime.



Installation and Training Programs

Even the best cabling system, designed by the best engineers, can fail if improperly installed. For this reason only trained and certified professional are allowed to install the HCS components and to grant the CenturyTM Lifetime Warranty Certificate.

The HCS Training Centers are geared to provide in-depth installation seminars which include comprehensive training and rigorous tests. Only these experts who pass the final exams are allowed to become Certified HCS Installation Partners (CHIP).

All certified installers are required to constantly keep up-to-date on the latest HCS products and systems by undergoing compliance training on an annual basis.









Goals of The HCS Training Program (HTP)

The HTP is a comprehensive training program, designed for people with an adequate background. The HCS program includes a basic training and a constant updating program. This ensures superior workmanship, outstanding network performance and data integrity when HCS Networks are specified.

The basic training starts with intensive course in which participants learn how their installation practices can maximize the performance of the HCS physical layer components in voice, data, and video networks.

All HCS certified installers must participate in annual updating training and product education to retain their certificates. These updates cover new products, applications, sales tools, training options, and other updates.



HES and BOYDAK Group

HCS - HES Cabling Systems is a member of Boydak Holding - one of Turkey's Largest Industrial groups. Boydak Holding started as a small workshop in Kayseri (Turkey) in 1957, expanded to various branches and became a major playerin Turkey's economics, with a wide range of products with a world-wide reputation. The Boydak Group activity includes consumer products, marketing, textile & furniture production, banking & finance, cable production, transportation and more.

In Kayseri, one of Turkey's major industrial centers, The Boydak Group has four production sites with a 690,000 m² manufacturing area, 12500 employees, millions of US\$ investments utilizing the most advanced, state-of-the-art technology and know-how.



































HES KABLO

HES Hacılar Elektrik Sanayi ve Ticaret A.Ş. (HES) established in 1974 is a leading cable manufacturer in Turkey and the Globe.

Having 35 years of experience, HES has become an international leading company in wire and cable industry producing Copper Telecommunication Cable, Fiber Optic Cable, Data & LAN Cable, Energy Cable, Overhead Line Conductor, Copper Wire, Enameled Wire and PVC Granule. HES has completed the investment of a new integrated production plant where the production of high voltage cables up to 154 kV (max 220 kV) is performed by most advanced technology and methods.

The production is performed at fully integrated plant with the total floor space of 71,000 m² and site area of 234,500 m² with the latest technologies and using the most updated machinery and methods under the supervision of skilled and experienced staff assuring the most updated & quality products.

All the production and QC procedures are achieved by the procedures and regulations of obtained ISO 9001, ISO 14001, OHSAS 18001 and relevant international standards.

Being a leading international cable manufacturer, HES products are supplied to all over the world over 30 years, in conformity with the international standards such as VDE, IEC, BS, CENELEC, TIAI EIA and also special customer requirements. Quality control of the products is fastidiously performed by the most updated equipments and methods.

All these advanced technology and experience ensure high quality of products and make. HES as a reputable brand name worldwide in cable industry.













Description

HCS DataLine series includes a wide range of high quality racks, cabinets and enclosures, specially designed for structured premise cabling in local area networks (LANs), including distribution and equipment, cross connect cabinets and racks, splice boxes, climate control and many more components for both copper and fiber optic cabling systems.

HCS DataLine 20 600x450 Wall Mount Cabinets are suitable mainly for office environments & equipment rooms, having an attractive design combined with a long-lasting, solid & stable construction, guaranteed by the HCS DataLine Logo & Trademark.

Applications

The special design of HCS DataLine 20 Wall Mount Cabinets allows the use of a large variety and types of accessories, including 19" panels, hubs and active equipment, fixed and/or sliding shelves, fan units, power strips, pulleys, grounding and potential equalization bus bars, lighting units, stacking kits, floor fixing kits, cable management panels, and many other 19" devices and accessories.

Qualifications and Approvals

 $HCS\ DataLine\ Wall\ Mount\ Cabinets\ are\ supported\ by\ HCS\ DoubleSafe^{\intercal m}\ QA\ Program\ and\ they\ comply\ to\ the\ following\ standards:$

General	Steel Sheets	Powder Coating	Mechanical	Assembly	IT equipment safety	Fan Unit & Power Strips
☐ TS EN 60297-3-100/101/102	☐ DIN EN 10130-91	□ DIN 67530	☐ TS EN 61587-1	☐ TS EN 60917-2-1/-2	☐ TS EN 60950-1	☐ TS EN 60439-1
☐ DIN 41494	☐ DIN EN 10327	☐ ASTM D 2796			☐ IEC 60364-7-707	☐ TS EN 62208
☐ TS EN 60529-1	☐ EREĞLİ 6112	☐ ASTM D 3451				
☐ IP20 (Optional IP 42)						

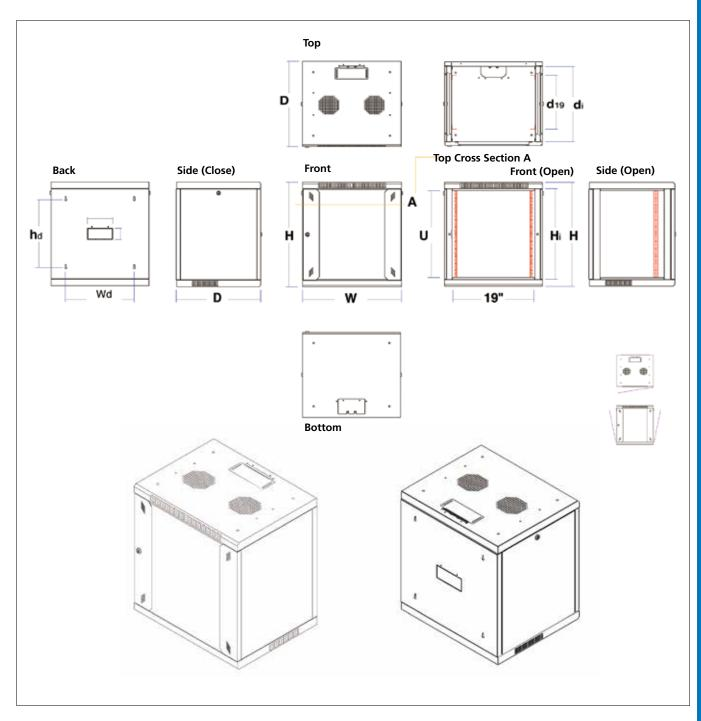


Benefits & Features

- ✓ Solid and stable construction- providing support for large loads.
- ✓ Aesthetic & attractive design for use in open office environments.
- ✓ Flat packed design option- providing minimal storage space and saving transportation costs.
- ✓ Large cable spaces enabling easy and comfortable installation of many cables.
- ✓ Sophisticated cable channeling enabling concealed cords routing.
- ✓ Clear u-marking inside the cabinets enabling easy & simple profile installation planning.
- ✓ Removable side, front and rear doors allows using cabinet as a relay rack.
- ✓ Adjustable profile positioning inside the cabinets enabling efficient installation of different size devices.
- ✓ Vented top cover- allows passive ventilation.
- ✓ PVC stoppers avoid metal surface noice while side panels are mounted.
- ✓ Pulleys and levelling fit mountable enabling installation as free-standing cabinets.



General Properties	
Material of Construction	Sheet & Galvanized steel. 1.0/1.2/1.5/2.0 mm thickness.
Paint and Color	Special steel finish with electrostatic powder coat, RAL 7035 grey. Other colors available upon request.
Front Door	Smoked, secured and tempered glass, 4 mm. thick, reinforced with metal frame. Interchangable (Left&right). 180 degree opening for single use, 135 degree opening in row.
Side Panels	Removable, complete metal. Single point cylindrical locking mechanizm.
Rear Panel	Removable, complete metal. Mounting plate supported with welding. 65x150 mm cable entry hole (plate or brush mountable).
Top Chasis	Monoblock, welded, CDx form construction. Fan tray mountable. Sides vented for passive ventilation. 65x150 mm adjustable cable entry hole.
Bottom Chasis	Monoblock, welded, CDx form construction. 65x150 mm adjustable cable entry hole (brush mountable).
19" profiles	Adjustable, 2 units in the front. U-marked.
Vertical Cable Organizer	None.
Front Door Lock	High quality, single point cylindrical locking mechanizm.
Levelling fit & Pulleys	Optional.
Loading Capacity	100 kg max. (12U, TS EN 61587-1)



Ordering Information									
		Internal		Dimensions	Net Weight				
HCS P/N	Description	Height mm	Width mm	Depth mm	Height mm	Net Weight Kg	Notes		
C20-00764	7U 19" Wall Mount Cabinet	357	600	450	415	17,0			
C20-00964	9U 19" Wall Mount Cabinet	446	600	450	502	19,0			
C20-01264	12U 19" Wall Mount Cabinet	579	600	450	637	22,0			
C20-01564	15U 19" Wall Mount Cabinet	712	600	450	770	25,5			
C20-01864	18U 19" Wall Mount Cabinet	846	600	450	903	28,5			



Description

HCS DataLine series includes a wide range of high quality racks, cabinets and enclosures, specially designed for structured premise cabling in local area networks (LANs), including distribution and equipment, cross connect cabinets and racks, splice boxes, climate control and many more components for both copper and fiber optic cabling systems.

HCS DataLine 20 600x560 Wall Mount Cabinets are suitable mainly for office environments & equipment rooms, having an attractive design combined with a long-lasting, solid & stable construction, guaranteed by the HCS DataLine Logo & Trademark.

Applications

The special design of HCS DataLine 20 Wall Mount Cabinets allows the use of a large variety and types of accessories, including 19" panels, hubs and active equipment, fixed and/or sliding shelves, fan units, power strips, pulleys, grounding and potential equalization bus bars, lighting units, stacking kits, floor fixing kits, cable management panels, and many other 19" devices and accessories.

Qualifications and Approvals

HCS DataLine Wall Mount Cabinets are supported by HCS DoubleSafe™ QA Program and they comply to the following standards:

General	Steel Sheets	Powder Coating	Mechanical	Assembly	IT equipment safety	Fan Unit & Power Strips
☐ TS EN 60297-3-100/101/102	☐ DIN EN 10130-91	□ DIN 67530	☐ TS EN 61587-1	☐ TS EN 60917-2-1/-2	☐ TS EN 60950-1	☐ TS EN 60439-1
☐ DIN 41494	☐ DIN EN 10327	☐ ASTM D 2796			☐ IEC 60364-7-707	☐ TS EN 62208
☐ TS EN 60529-1	☐ EREĞLİ 6112	☐ ASTM D 3451				
☐ IP20 (Optional IP 42)						

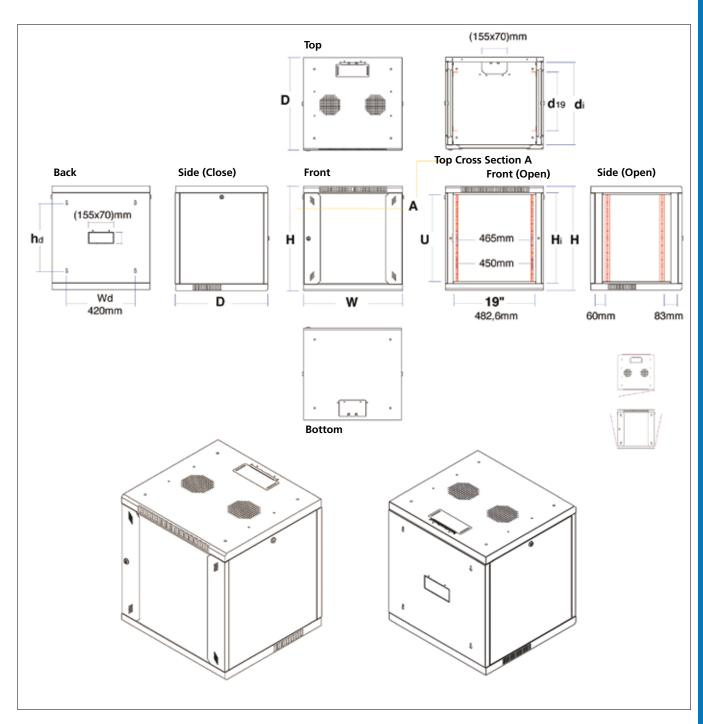


Benefits & Features

- ✓ Solid and stable construction- providing support for large loads.
- ✓ Aesthetic & attractive design for use in open office environments.
- ✓ Flat packed design option- providing minimal storage space and saving transportation costs.
- ✓ Large cable spaces enabling easy and comfortable installation of many cables.
- ✓ Sophisticated cable channeling enabling concealed cords routing.
- ✓ Clear u-marking inside the cabinets enabling easy & simple profile installation planning.
- ✓ Removable side, front and rear doors- allows using cabinet as a relay rack.
- ✓ Adjustable profile positioning inside the cabinets enabling efficient installation of different size devices.
- ✓ Vented top cover- allows passive ventilation.
- ✓ PVC stoppers avoid metal surface noice while side panels are mounted.
- ✓ Pulleys and levelling fit mountable enabling installation as free-standing cabinets.



General Properties	
Material of Construction	Sheet & Galvanized steel. 1.0/1.2/1.5/2.0 mm thickness.
Paint and Color	Special steel finish with electrostatic powder coat, RAL 7035 grey. Other colors available upon request.
Front Door	Smoked, secured and tempered glass, 4 mm. thick, reinforced with metal frame. Interchangable (Left&right). 180 degree opening for single use, 135 degree opening in row.
Side Panels	Removable, complete metal. Single point cylindrical locking mechanizm.
Rear Panel	Removable, complete metal. Mounting plate supported with welding. 65x150 mm cable entry hole (plate or brush mountable).
Top Chasis	Monoblock, welded, CDx form construction. Fan tray mountable. Sides vented for passive ventilation. 65x150 mm adjustable cable entry hole.
Bottom Chasis	Monoblock, welded, CDx form construction. 65x150 mm adjustable cable entry hole (brush mountable).
19" profiles	Adjustable, 4 units (2 front, 2 rear). U-marked.
Vertical Cable Organizer	None.
Front Door Lock	High quality, single point cylindrical locking mechanizm.
Levelling fit & Pulleys	Optional.
Loading Capacity	100 kg max. (12U, TS EN 61587-1)



Ordering Information									
		Internal Height		Dimensions	Net Weight				
HCS P/N	Description	Internal Height mm	Width mm	Depth mm	Height mm	Net Weight Kg	Notes		
C20-00765	7U 19" Wall Mount Cabinet	357	600	560	415	19,5			
C20-00965	9U 19" Wall Mount Cabinet	446	600	560	502	21,4			
C20-01265	12U 19" Wall Mount Cabinet	579	600	560	637	25,0			
C20-01565	15U 19" Wall Mount Cabinet	712	600	560	770	29,0			
C20-01865	18U 19" Wall Mount Cabinet	846	600	560	903	33,5			



Description

HCS DataLine series includes a wide range of high quality racks, cabinets and enclosures, specially designed for structured premise cabling in local area networks (LANs), including distribution and equipment, cross connect cabinets and racks, splice boxes, climate control and many more components for both copper and fiber optic cabling systems.

HCS DataLine 20 600x(450+150) Double-Sectioned Wall Mount Cabinets are suitable mainly for office environments & equipment rooms, having an attractive design combined with a long-lasting, solid & stable construction, guaranteed by the HCS DataLine Logo & Trademark.

Applications

The special design of HCS DataLine 20 Wall Mount Cabinets allows the use of a large variety and types of accessories, including 19" panels, hubs and active equipment, fixed and/or sliding shelves, fan units, power strips, pulleys, grounding and potential equalization bus bars, lighting units, stacking kits, floor fixing kits, cable management panels, and many other 19" devices and accessories.

Qualifications and Approvals

 $HCS\ DataLine\ Wall\ Mount\ Cabinets\ are\ supported\ by\ HCS\ DoubleSafe^{\intercal m}\ QA\ Program\ and\ they\ comply\ to\ the\ following\ standards:$

General	Steel Sheets	Powder Coating	Mechanical	Assembly	IT equipment safety	Fan Unit & Power Strips
☐ TS EN 60297-3-100/101/102	☐ DIN EN 10130-91	☐ DIN 67530	☐ TS EN 61587-1	☐ TS EN 60917-2-1/-2	☐ TS EN 60950-1	☐ TS EN 60439-1
☐ DIN 41494	☐ DIN EN 10327	☐ ASTM D 2796			☐ IEC 60364-7-707	☐ TS EN 62208
☐ TS EN 60529-1	☐ EREĞLİ 6112	☐ ASTM D 3451				
☐ IP20 (Optional IP 42)						



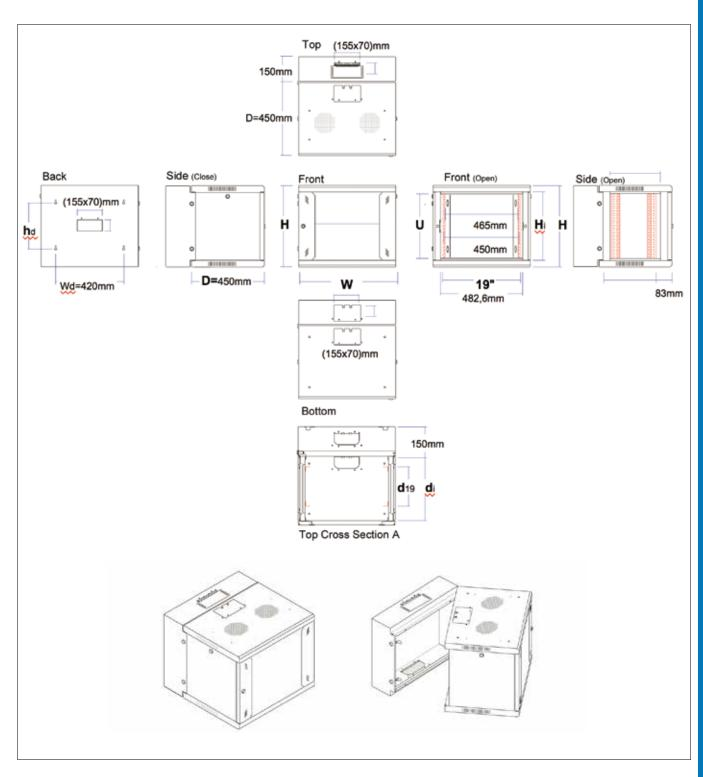
Benefits & Features

- ✓ Solid and stable construction providing support for large loads.
- ✓ Aesthetic & attractive design for use in open office environments.
- ✓ Flat packed design option providing minimal storage space and saving transportation costs.
- ✓ Large cable spaces enabling easy and comfortable installation of many cables.
- ✓ Sophisticated cable channeling enabling concealed cords routing.
- ✓ Clear u-marking inside the cabinets enabling easy & simple profile installation planning.
- ✓ Removable side, front and rear doors allows using cabinet as a relay rack.
- ✓ Double-sectioned construction enabling easy access to rear 19" profiles.
- ✓ Adjustable profile positioning inside the cabinets enabling efficient installation of different size devices.
- ✓ Vented top cover allows passive ventilation.
- ✓ PVC stoppers avoid metal surface noice while side panels are mounted.
- ✓ Pulleys and levelling fit mountable enabling installation as free-standing cabinets.

25



Sheet & Galvanized steel. 1.0/1.2/1.5/2.0 mm thickness.
Special steel finish with electrostatic powder coat, RAL 7035 grey. Other colors available upon request.
Smoked, secured and tempered glass, 4 mm. thick, reinforced with metal frame. Interchangable (Left&right).180 degree opening for single use, 135 degree opening in row.
Removable, complete metal. Single point cylindrical locking mechanizm.
Removable, complete metal. Mounting plate supported with welding. 65x150 mm cable entry hole (plate or brush mountable).
Monoblock, welded, CDx form construction. Fan tray mountable. Sides vented for passive ventilation. 65x150 mm adjustable cable entry hole.
Monoblock, welded, CDx form construction. 65x150 mm adjustable cable entry hole (brush mountable).
Adjustable, 4 units (2 front, 2 rear). U-marked.
None.
High quality, single point cylindrical locking mechanizm.
Optional.
100 kg max. (12U, TS EN 61587-1)



Ordering Information									
		Internal Height		Dimensions	Net Weight				
HCS P/N	Description	mm	Width mm	Depth mm	Height mm	Kg	Notes		
C20-00766	7U 19" Wall Mount Cabinet	357	600	(450+150)	415	20,0			
C20-00966	9U 19" Wall Mount Cabinet	446	600	(450+150)	502	22,0			
C20-01266	12U 19" Wall Mount Cabinet	579	600	(450+150)	637	25,5			
C20-01566	15U 19" Wall Mount Cabinet	712	600	(450+150)	770	29,5			





Description

HCS DataLine series includes a wide range of high quality racks, cabinets and enclosures, specially designed for structured premise cabling in local area networks (LANs), including distribution and equipment, cross connect cabinets and racks, splice boxes, climate control and many more components for both copper and fiber optic cabling systems.

HCS DataLine 21 SOHO Wall Mount Cabinets are suitable mainly for office environments & equipment rooms, having an attractive design combined with a long-lasting, solid & stable construction, guaranteed by the HCS DataLine Logo & Trademark.

Applications

The special design of HCS DataLine 21 Wall Mount Cabinets allows the use of a large variety and types of accessories, including 19" panels, hubs and active equipment, fixed and/or sliding shelves, fan units, power strips, pulleys, grounding and potential equalization bus bars, lighting units, stacking kits, floor fixing kits, cable management panels, and many other 19" devices and accessories

Qualifications and Approvals

HCS DataLine 21 Wall Mount Cabinets are supported by HCS DoubleSafe™ QA Program and they comply to the following standards:

General	Steel Sheets	Powder Coating	Mechanical	Assembly	IT equipment safety	Fan Unit & Power Strips
☐ TS EN 60297-3-100/101/102	☐ DIN EN 10130-91	□ DIN 67530	☐ TS EN 61587-1	□ TS EN 60917-2-1/-2	☐ TS EN 60950-1	☐ TS EN 60439-1
☐ DIN 41494	☐ DIN EN 10327	☐ ASTM D 2796			□ IEC 60364-7-707	☐ TS EN 62208
☐ TS EN 60529-1	☐ EREĞLİ 6112	☐ ASTM D 3451				
☐ IP20 (Optional IP 42)						



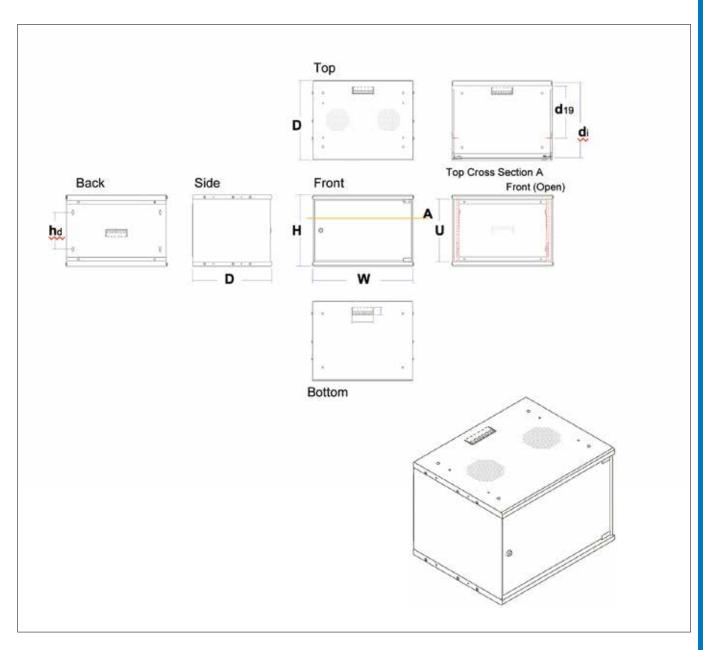
Benefits & Features

- ✓ Solid and stable construction- providing support for large loads.
- ✓ Aesthetic & attractive design for use in open office environments.
- ✓ Flat packed design option- providing minimal storage space and saving transportation costs.
- ✓ Large cable spaces enabling easy and comfortable installation of many cables.
- ✓ Sophisticated cable channeling enabling concealed cords routing.
- ✓ Clear u-marking inside the cabinets enabling easy & simple profile installation planning.
- ✓ Vented top cover- allows passive ventilation.
- ✓ PVC stoppers avoid metal surface noice while side panels are mounted.

29



General Properties	
Material of Construction	Sheet & Galvanized steel. 1.0/1.2/1.5 mm thickness.
Paint and Color	Special steel finish with electrostatic powder coat, RAL 7035 grey. Other colors available upon request.
Front Door	Smoked, secured and tempered glass, 4 mm. thickness. Interchangable (Left&right). 150 degree opening for single use.
Side Panels	Complete metal, screwed to top and bottom chasis.
Rear Panel	Complete metal. Mounting plate supported with C form bending. 37x110 mm cable entry hole (plate or brush mountable).
Top Chasis	Monoblock, Fx form construction. Fan tray mountable. 37x110 mm cable entry hole (plate or brush mountable).
Bottom Chasis	Monoblock, Fx form construction. 37x110 mm cable entry hole (brush mountable)
19" profiles	2 units in the front. U-marked.
Vertical Cable Organizer	None.
Front Door Lock	High quality, single point cylindrical locking mechanizm.
Loading Capacity	25 kg max. (TS EN 60297-1)



Ordering Information Dimensions Internal Height **Net Weight** HCS P/N Description Notes Width Depth Height mm Kg mm mm mm 5U 19" SOHO Wall Mount Cabinet 9,0 C21-00553 275 520 300 280 C21-00753 7U 19" SOHO Wall Mount Cabinet 361 520 300 366 10,0 C21-00953 9U 19" SOHO Wall Mount Cabinet 449 520 300 454 11,5 C21-01253 12U 19" SOHO Wall Mount Cabinet 584 520 300 589 13,0 C21-00554 5U 19" SOHO Wall Mount Cabinet 275 520 400 280 10,0 C21-00754 7U 19" SOHO Wall Mount Cabinet 361 520 400 366 11,5 C21-00954 9U 19" SOHO Wall Mount Cabinet 449 13,5 520 400 454 C21-01254 12U 19" SOHO Wall Mount Cabinet 584 400 520 589 16,5



Description

HCS HCS DataLine series includes a Wide range of high quality racks, cabinets and enclosures, specially designed for structured premise cabling in local area networks (LANs), including distribution and equipment, cross connect cabinets and racks, splice boxes, climate control and many more components for both copper and 'fiber optic cabling systems.

HCS DataLine 21 SOHO 10" Wall Mount Cabinets are suitable mainly for office environments & equipment rooms, having an attractive design combined with a long-lasting, solid & stable construction, guaranteed by the HCS DataLine Logo & Trademark.

Applications

The special design of HCS DataLine 21 SOHO 10" Wall Mount Cabinets allows the use of a large variety and types of accessories, including 19" panels, hubs and active equipment, fixed and/or sliding shelves, fan units, power strips, pulleys, grounding and potential equalization bus bars, lighting units, stacking kits, floor fixing kits, cable management panels, and many other 19" devices and accessories.

Qualifications and Approvals

HCS DataLine 21 SOHO 10" Wall Mount Cabinets are supported by HCS DoubleSafeTM QA Program and they comply to the following standards:

General	Steel Sheets	Powder Coating	Mechanical	Assembly	IT equipment safety	Fan Unit & Power Strips
☐ TS EN 50297-3-100/101/102	☐ DIN EN 10130-91	□ DIN 67530	☐ TS EN 61587-1	□ TS EN 60917-2-1/-2	☐ TS EN 60950-1	☐ TS EN 60439-1
☐ DIN 41494	☐ DIN EN 10327	☐ ASTM D 2796			□ IEC 60364-7-707	☐ TS EN 62208
☐ TS EN 60529-1	☐ EREĞLİ 6112	☐ ASTM D 3451				
☐ IP20 (Optional IP 42)						



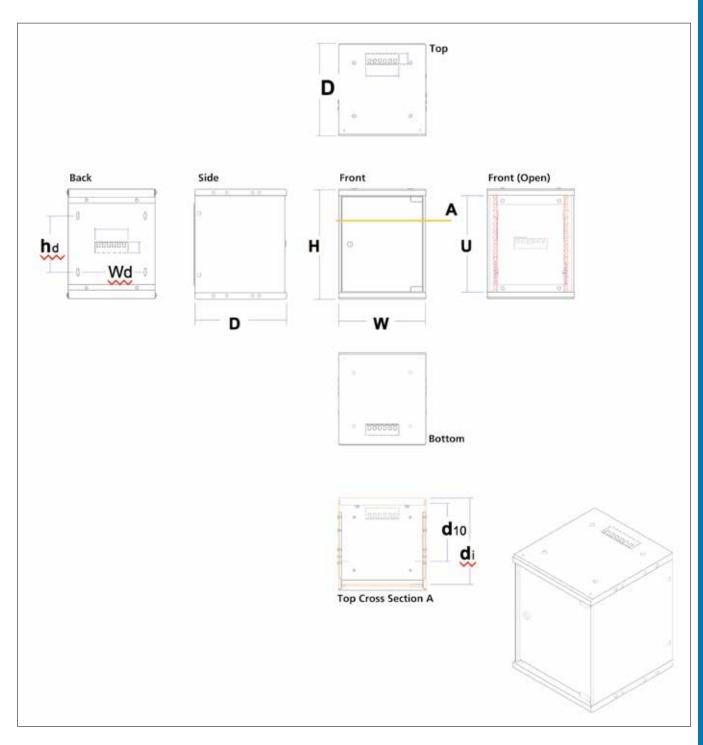
Benefits & Features

- ✓ Solid and stable construction- providing support for large loads.
- ✓ Aesthetic & attractive design for use in open office environments.
- ✓ Flat packed design option- providing minimal storage space and saving transportation costs.
- ✓ Large cable spaces enabling easy and comfortable installation of many cables.
- ✓ Sophisticated cable channeling enabling concealed cords routing.
- ✓ Clear u-marking inside the cabinets enabling easy & simple profile installation planning.
- ✓ Vented top cover- allows passive ventilation.
- ✓ PVC stoppers avoid metal surface noice while side panels are mounted.

33



General Properties	
Material of Construction	Sheet & Galvanized steel. 1.0/1.2/1.5 mm thickness.
Paint and Color	Special steel finish with electrostatic powder coat, RAL 7035 grey. Other colors available upon request.
Front Door	Smoked, secured and tempered glass, 4 mm. thickness. Interchangable (Left&right). 150 degree opening for single use.
Side Panels	Complete metal, screwed to top and bottom chasis.
Rear Panel	Complete metal. Mounting plate supported with C form bending. 37x110 mm cable entry hole (plate or brush mountable).
Top Chasis	Monoblock, Fx form construction. Fan tray mountable. 37x110 mm cable entry hole (plate or brush mountable).
Bottom Chasis	Monoblock, Fx form construction. 37x110 mm cable entry hole (brush mountable)
10" profiles	2 units in the front. U-marked.
Vertical Cable Organizer	None.
Front Door Lock	High quality, single point cylindrical locking mechanizm.
Loading Capacity	20 kg max.



Ordering Infor	mation						
	Description	Internal Height mm		Dimensio	Not Weight		
HCS P/N			Width mm	Depth mm	Height mm	Net Weight Kg	Notes
C21-00733	7U 10" SOHO Wall Mount Cabinet	360	285	300	365	10	

600x600 Free Standing Cabinets





Description

HCS DataLine series includes a wide range of high quality racks, cabinets and enclosures, specially designed for structured premise cabling in local area networks (LANs), including distribution and equipment, cross connect cabinets and racks, splice boxes, climate control and many more components for both copper and fiber optic cabling systems.

HCS DataLine 10 600x600 Free Standing Cabinets are suitable for both office environments & equipment rooms, having an attractive design combined with a long-lasting, solid & stable construction, guaranteed by the HCS DataLine Logo & Trademark.

Applications

The special design of HCS DataLine 10 Free Standing Cabinets allows the use of a large variety and types of accessories, including 19" panels, hubs and active equipment, fixed and/or sliding shelves, fan units, power strips, pulleys, grounding and potential equalization bus bars, lighting units, stacking kits, floor fixing kits, cable management panels, and many other 19" devices and accessories.

Qualifications and Approvals

HCS DataLine 10 Free Standing Cabinets are supported by HCS DoubleSafe™ QA Program and they comply to the following standards:

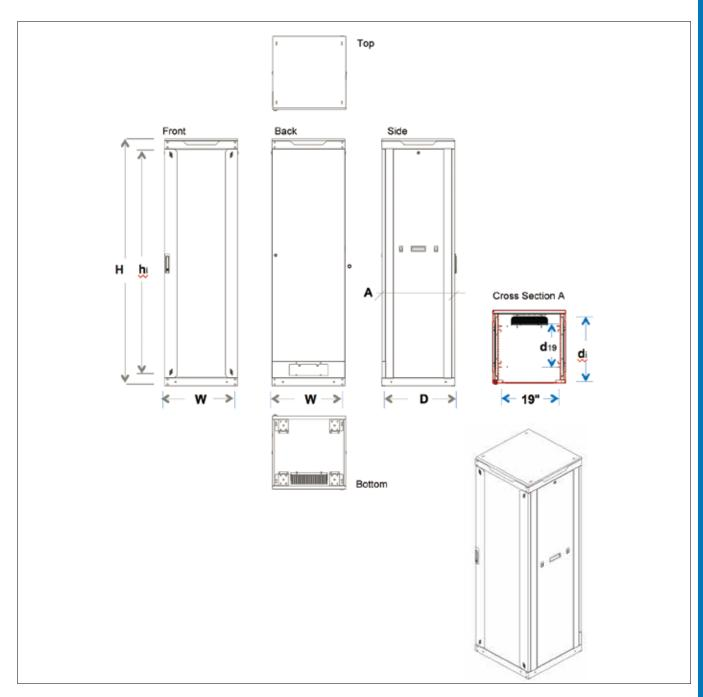
General	Steel Sheets	Powder Coating	Mechanical	Assembly	IT equipment safety	Fan Unit & Power Strips
☐ TS EN 60297-3-100/101/102	☐ DIN EN 10130-91	□ DIN 67530	☐ TS EN 61587-1	☐ TS EN 60917-2-1/-2	☐ TS EN 60950-1	☐ TS EN 60439-1
□ DIN 41494	☐ DIN EN 10327	☐ ASTM D 2796			☐ IEC 60364-7-707	☐ TS EN 62208
☐ TS EN 60529-1	☐ EREĞLİ 6112	☐ ASTM D 3451				
☐ IP20 (Optional IP 42)						



- ✓ Solid and stable construction- providing support for large loads.
- ✓ Aesthetic & attractive design for use in open office environments.
- ✓ Flat packed design option- providing minimal storage space and saving transportation costs.
- ✓ Large cable spaces enabling easy and comfortable installation of many cables.
- ✓ Sophisticated cable channeling enabling concealed cords routing.
- ✓ Clear u-marking inside the cabinets enabling easy & simple profile installation planning.
- ✓ Removable side panels via handles enabling fast & easy cabinet stacking.
- ✓ Removable side, front and rear doors- allows using cabinet as a relay rack.
- ✓ Adjustable profile positioning inside the cabinets enabling efficient installation of different size devices.
- ✓ Vented top cover- allows passive ventilation.
- ✓ Stackable construction allows to proper installation many cabinets side to side.
- ✓ PVC stoppers avoid metal surface noice while side panels are mounted.



General Properties	
Material of Construction	Sheet & Galvanized steel. 1.0/1.2/1.5/2.0 mm thickness.
Paint and Color	Special steel finish with electrostatic powder coat, RAL 9005 black. Other colors available upon request.
Front Door	Smoked, secured and tempered glass within metal frame, one part, 4 mm. thick, reinforced with metal frame. Opening left & right. 180 degree opening (135 degree when used in row). Interchangable door hinges.
Side Panels	Removable with handles & lockable with slim latch.
Rear Door	Solid metal, Removable and key lockable, 1 parts 65x300 mm cable entry with cover (brush mountable instead of cover). 180 degree opening (135 degree when used in row). Interchangable door hinges.
Top Chasis	Monoblock, welded, CDx form construction. Fan tray mountable. Vented from sides for ventilation. 300x65 mm space for cable entry from top (brush mountable).
Top Cover	Monoblock, welded, CD form construction. 20mm spacing above the cabinet top for ventilation. 300x65 mm cable entry with cover (brush mountable instead of cover). Fixing possiblity to ceiling (with fixing accessory).
Bottom Chasis	Monoblock, welded, CDx form construction. Fixing points either fixing to floor or raised floor. 300x65 mm adjustable space for cable entry from bottom, brush mounted.
19" profiles	Adjustable, 4 units (2 front, 2 rear). U-marked.
Vertical Cable Organizer	None.
Front Door Lock	High quality, single point cylindrical locking mechanizm with handle.
Levelling fit & Pulleys	Available (optional).
Loading Capacity	1000 kg max. (42U, TS EN 61587-1).



Ordering Informa	ation						
		Internal		Dimensions	3	Net Weight	
HCS P/N	Description	Height mm	Width mm	Depth mm	Height mm	Kg	Notes
C10-01666	16U 19" Free Standing Cabinet	725	600	600	873	42,5	
C10-02066	20U 19" Free Standing Cabinet	902	600	600	1050	51,5	
C10-02266	22U 19" Free Standing Cabinet	991	600	600	1140	54,0	
C10-02666	26U 19" Free Standing Cabinet	1169	600	600	1317	59,0	
C10-03266	32U 19" Free Standing Cabinet	1436	600	600	1584	67,5	
C10-03666	36U 19" Free Standing Cabinet	1613	600	600	1761	73,5	
C10-03966	39U 19" Free Standing Cabinet	1747	600	600	1895	77,5	
C10-04266	42U 19" Free Standing Cabinet	1880	600	600	2028	82,0	
C10-04466	44U 19" Free Standing Cabinet	1969	600	600	2117	85,0	
C10-04766	47U 19" Free Standing Cabinet	2102	600	600	2250	90,0	





Description

HCS DataLine series includes a wide range of high quality racks, cabinets and enclosures, specially designed for structured premise cabling in local area networks (LANs), including distribution and equipment, cross connect cabinets and racks, splice boxes, climate control and many more components for both copper and fiber optic cabling systems.

HCS DataLine 10 600x800 Free Standing Cabinets are suitable for both office environments & equipment rooms, having an attractive design combined with a long-lasting, solid & stable construction, guaranteed by the HCS DataLine Logo & Trademark.

Applications

The special design of HCS DataLine 10 Free Standing Cabinets allows the use of a large variety and types of accessories, including 19" panels, hubs and active equipment, fixed and/or sliding shelves, fan units, power strips, pulleys, grounding and potential equalization bus bars, lighting units, stacking kits, floor fixing kits, cable management panels, and many other 19" devices and accessories.

Qualifications and Approvals

HCS DataLine 10 Free Standing Cabinets are supported by HCS DoubleSafe™ QA Program and they comply to the following standards:

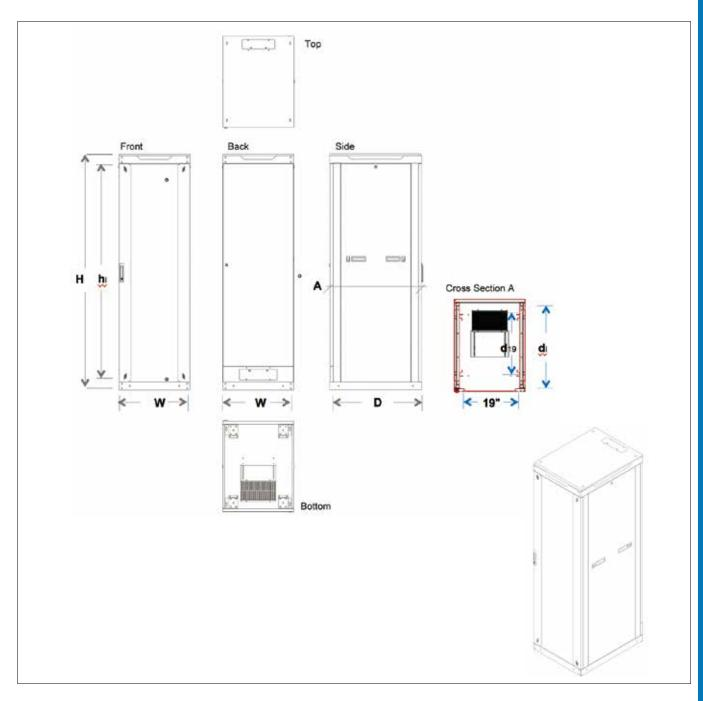
General	Steel Sheets	Powder Coating	Mechanical	Assembly	IT equipment safety	Fan Unit & Power Strips
☐ TS EN 60297-3-100/101/102	☐ DIN EN 10130-91	☐ DIN 67530	☐ TS EN 61587-1	☐ TS EN 60917-2-1/-2	☐ TS EN 60950-1	☐ TS EN 60439-1
□ DIN 41494	☐ DIN EN 10327	☐ ASTM D 2796			☐ IEC 60364-7-707	☐ TS EN 62208
☐ TS EN 60529-1	☐ EREĞLİ 6112	☐ ASTM D 3451				
☐ IP20 (Optional IP 42)						



- ✓ Solid and stable construction- providing support for large loads.
- ✓ Aesthetic & attractive design for use in open office environments.
- ✓ Flat packed design option- providing minimal storage space and saving transportation costs.
- ✓ Large cable spaces enabling easy and comfortable installation of many cables.
- ✓ Sophisticated cable channeling enabling concealed cords routing.
- ✓ Clear u-marking inside the cabinets enabling easy & simple profile installation planning.
- ✓ Removable side panels via handles enabling fast & easy cabinet stacking.
- ✓ Removable side, front and rear doors- allows using cabinet as a relay rack.
- ✓ Adjustable profile positioning inside the cabinets enabling efficient installation of different size devices.
- ✓ Vented top cover- allows passive ventilation.
- ✓ Stackable construction allows to proper installation many cabinets side to side.
- $\ensuremath{\checkmark}$ PVC stoppers avoid metal surface noice while side panels are mounted.



General Properties	
Material of Construction	Sheet & Galvanized steel. 1.0/1.2/1.5/2.0 mm thickness.
Paint and Color	Special steel finish with electrostatic powder coat, RAL 9005 black. Other colors available upon request.
Front Door	Smoked, secured and tempered glass within metal frame, one part, 4 mm. thick, reinforced with metal frame. Opening left & right. 180 degree opening (135 degree when used in row). Interchangable door hinges.
Side Panels	Removable with handles & lockable with slim latch.
Rear Door	Solid metal, Removable and key lockable, 1 part. 65x300 mm cable entry with cover (brush mountable instead of cover). 180 degree opening (135 degree when used in row). Interchangable door hinges.
Top Chasis	Monoblock, welded, CDx form construction. Fan tray mountable. Vented from sides for ventilation. 300x65 mm space for cable entry from top (brush mountable).
Top Cover	Monoblock, welded, CD form construction. 20mm spacing above the cabinet top for ventilation. 300x65 mm cable entry with cover (brush mountable instead of cover). Fixing possiblity to ceiling (with fixing accessory).
Bottom Chasis	Monoblock, welded, CDx form construction. Fixing points either fixing to floor or raised floor. 300x300 mm adjustable space for cable entry from bottom, brush mounted.
19" profiles	Adjustable, 4 units (2 front, 2 rear). U-marked.
Vertical Cable Organizer	Mountable rear & side vertically (optional).
Front Door Lock	High quality, single point cylindrical locking mechanizm with handle.
Levelling fit & Pulleys	Available (optional).
Loading Capacity	1000 kg max. (42U, TS EN 61587-1).



Ordering Inform	ation						
		Internal		Dimension	Net Weight		
HCS P/N	Description	Height mm	Width mm	Depth mm	Height mm	Kg	Notes
C10-02668	26U 19" Free Standing Cabinet	1169	600	800	1317	67,5	
C10-03268	32U 19" Free Standing Cabinet	1436	600	800	1584	78,0	
C10-03668	36U 19" Free Standing Cabinet	1613	600	800	1761	84,5	
C10-03968	39U 19" Free Standing Cabinet	1747	600	800	1895	88,0	
C10-04268	42U 19" Free Standing Cabinet	1880	600	800	2028	92,5	
C10-04468	44U 19" Free Standing Cabinet	1969	600	800	2117	96,0	
C10-04768	47U 19" Free Standing Cabinet	2102	600	800	2250	101.0	





Description

HCS DataLine series includes a wide range of high quality racks, cabinets and enclosures, specially designed for structured premise cabling in local area networks (LANs), including distribution and equipment, cross connect cabinets and racks, splice boxes, climate control and many more components for both copper and fiber optic cabling systems.

HCS DataLine 10 600x1000 Free Standing Cabinets are suitable for both office environments & equipment rooms, having an attractive design combined with a long-lasting, solid & stable construction, guaranteed by the HCS DataLine Logo & Trademark.

Applications

The special design of HCS DataLine 10 Free Standing Cabinets allows the use of a large variety and types of accessories, including 19" panels, hubs and active equipment, fixed and/or sliding shelves, fan units, power strips, pulleys, grounding and potential equalization bus bars, lighting units, stacking kits, floor fixing kits, cable management panels, and many other 19" devices and accessories.

Qualifications and Approvals

HCS DataLine 10 Free Standing Cabinets are supported by HCS DoubleSafe™ QA Program and they comply to the following standards:

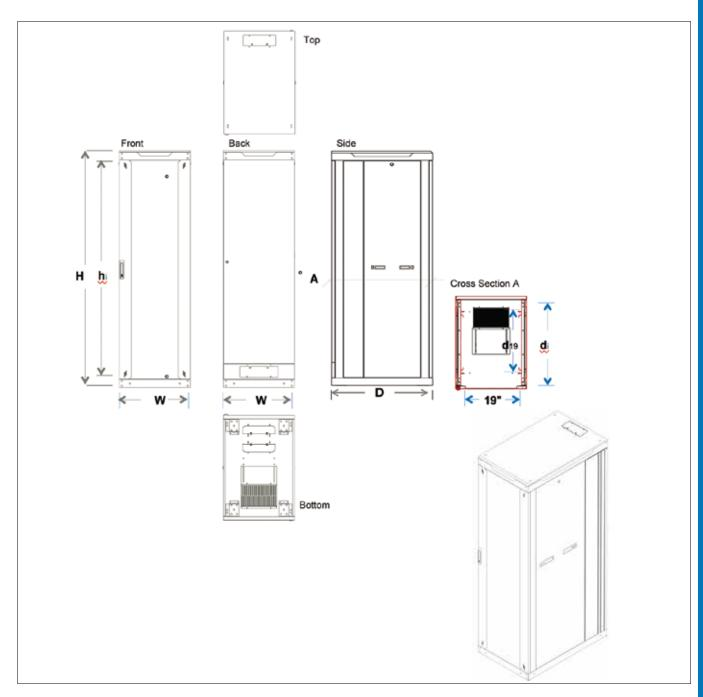
General	Steel Sheets	Powder Coating	Mechanical	Assembly	IT equipment safety	Fan Unit & Power Strips
☐ TS EN 60297-3-100/101/102	☐ DIN EN 10130-91	☐ DIN 67530	☐ TS EN 61587-1	☐ TS EN 60917-2-1/-2	☐ TS EN 60950-1	☐ TS EN 60439-1
□ DIN 41494	☐ DIN EN 10327	☐ ASTM D 2796			☐ IEC 60364-7-707	☐ TS EN 62208
☐ TS EN 60529-1	☐ EREĞLİ 6112	☐ ASTM D 3451				
☐ IP20 (Optional IP 42)						



- ✓ Solid and stable construction- providing support for large loads.
- ✓ Aesthetic & attractive design for use in open office environments.
- ✓ Flat packed design option- providing minimal storage space and saving transportation costs.
- ✓ 1000 mm depth enabling easy and comfortable installation of many cables.
- ✓ Sophisticated cable channeling enabling concealed cords routing.
- ✓ Clear u-marking inside the cabinets enabling easy & simple profile installation planning.
- ✓ Removable side panels via handles enabling fast & easy cabinet stacking.
- ✓ Removable side, front and rear doors- allows using cabinet as a relay rack.
- ✓ Adjustable profile positioning inside the cabinets enabling efficient installation of different size devices.
- ✓ Adjustable cable entry allows many cables' entry.
- ✓ Vented top cover- allows passive ventilation.
- ✓ Stackable construction allows to proper installation many cabinets side to side.
- \checkmark PVC stoppers avoid metal surface noice while side panels are mounted.



General Properties	
Material of Construction	Sheet & Galvanized steel. 1.0/1.2/1.5/2.0 mm thickness.
Paint and Color	Special steel finish with electrostatic powder coat, RAL 9005 black. Other colors available upon request.
Front Door	Smoked, secured and tempered glass within metal frame, one part, 4 mm. thick, reinforced with metal frame. Opening left & right. 180 degree opening (135 degree when used in row). Interchangable door hinges.
Side Panels	Removable with handles & lockable with slim latch.
Rear Door	Solid metal, Removable and key lockable, 1 part. 65x300 mm cable entry with cover (brush mountable instead of cover). 180 degree opening (135 degree when used in row). Interchangable door hinges.
Top Chasis	Monoblock, welded, CDx form construction. Fan tray mountable. Vented from sides for ventilation. 300x65 mm space for cable entry from top (brush mountable).
Top Cover	Monoblock, welded, CD form construction. 20mm spacing above the cabinet top for ventilation. 300x65 mm cable entry with cover (brush mountable instead of cover). Fixing possiblity to ceiling (with fixing accessory).
Bottom Chasis	Monoblock, welded, CDx form construction. Fixing points either fixing to floor or raised floor. 2 x (300x65 mm) cable entry with cover (brush mountable instead of cover). 300x300 mm adjustable space for cable entry from bottom, brush mounted.
19" profiles	Adjustable, 4 units (2 front, 2 rear). U-marked.
Vertical Cable Organizer	Mountable rear & side vertically (optional).
Front Door Lock	High quality, single point cylindrical locking mechanizm with handle.
Levelling fit & Pulleys	Available (optional).
Loading Capacity	1000 kg max. (42U, TS EN 61587-1).



Ordering Informa	ation						
		Internal		Dimensions		Net Weight Kg	
HCS P/N	Description	Height mm	Width mm	Depth mm	Height mm		Notes
C10-01660	16U 19" Free Standing Cabinet	725	600	1000	873		
C10-02060	20U 19" Free Standing Cabinet	902	600	1000	1050		
C10-02260	22U 19" Free Standing Cabinet	991	600	1000	1140		
C10-02660	26U 19" Free Standing Cabinet	1169	600	1000	1317		
C10-03260	32U 19" Free Standing Cabinet	1436	600	1000	1584		
C10-03660	36U 19" Free Standing Cabinet	1613	600	1000	1761		
C10-03960	39U 19" Free Standing Cabinet	1747	600	1000	1895		
C10-04260	42U 19" Free Standing Cabinet	1880	600	1000	2028		
C10-04460	44U 19" Free Standing Cabinet	1969	600	1000	2117		
C10-04760	47U 19" Free Standing Cabinet	2102	600	1000	2250		



Description

HCS DataLine series includes a wide range of high quality racks, cabinets and enclosures, specially designed for structured premise cabling in local area networks (LANs), including distribution and equipment, cross connect cabinets and racks, splice boxes, climate control and many more components for both copper and fiber optic cabling systems.

HCS DataLine 10 800x600 Free Standing Cabinets are suitable for both office environments & equipment rooms, having an attractive design combined with a long-lasting, solid & stable construction, guaranteed by the HCS DataLine Logo & Trademark.

Applications

The special design of HCS DataLine 10 Free Standing Cabinets allows the use of a large variety and types of accessories, including 19" panels, hubs and active equipment, fixed and/or sliding shelves, fan units, power strips, pulleys, grounding and potential equalization bus bars, lighting units, stacking kits, floor fixing kits, cable management panels, and many other 19" devices and accessories.

Qualifications and Approvals

HCS DataLine 10 Free Standing Cabinets are supported by HCS DoubleSafe™ QA Program and they comply to the following standards:

General	Steel Sheets	Powder Coating	Mechanical	Assembly	IT equipment safety	Fan Unit & Power Strips
☐ TS EN 60297-3-100/101/102	☐ DIN EN 10130-91	☐ DIN 67530	☐ TS EN 61587-1	☐ TS EN 60917-2-1/-2	☐ TS EN 60950-1	☐ TS EN 60439-1
☐ DIN 41494	☐ DIN EN 10327	☐ ASTM D 2796			☐ IEC 60364-7-707	☐ TS EN 62208
☐ TS EN 60529-1	☐ EREĞLİ 6112	☐ ASTM D 3451				
☐ IP20 (Optional IP 42)						



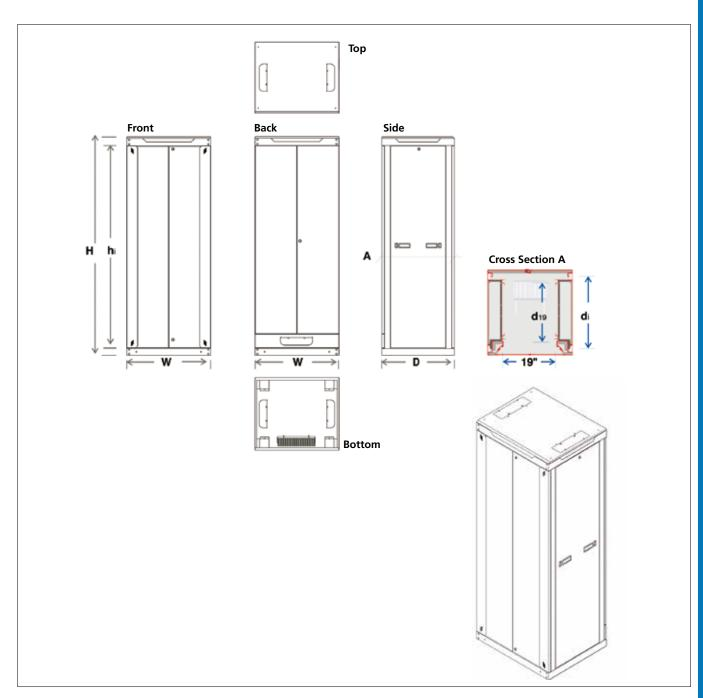
- ✓ Solid and stable construction providing support for large loads.
- ✓ Aesthetic & attractive design for use in open office environments.
- ✓ Flat packed design option providing minimal storage space and saving transportation costs.
- \checkmark Large cable spaces enabling easy and comfortable installation of many cables.
- ✓ Sophisticated cable channeling enabling concealed cords routing.
- ✓ Clear u-marking inside the cabinets enabling easy & simple profile installation planning.
- ✓ Removable side panels via handles enabling fast & easy cabinet stacking.
- ✓ Removable side, front and rear doors- allows using cabinet as a relay rack.
- ✓ Adjustable profile positioning inside the cabinets enabling efficient installation of different size devices.
- ✓ Adjustable cable entry allows many cables' entry.
- ✓ Vented top cover- allows passive ventilation.
- ✓ Stackable construction allows to proper installation many cabinets side to side.
- \checkmark PVC stoppers avoid metal surface noice while side panels are mounted.

o to to

800x600 Free Standing Cabinets



C	
General Properties	
Material of Construction	Sheet & Galvanized steel. 1.0/1.2/1.5/2.0 mm thickness.
Paint and Color	Special steel finish with electrostatic powder coat, RAL 9005 black. Other colors available upon request.
Front Door	Smoked, secured and tempered glass, two parts, 4 mm. thickness. Opening left & right. 180 degree opening (135 degree when used in row). Interchangable door hinges.
Side Panels	Removable with handles & lockable with slim latch.
Rear Door	Solid metal, Removable and key lockable, 2 parts. 65x300 mm cable entry with cover (brush mountable instead of cover). 180 degree opening (135 degree when used in row). Interchangable door hinges.
Top Chasis	Monoblock, welded, CDx form construction. Fan tray mountable. Vented from sides for ventilation. $2 \times (300 \times 65 \text{ mm})$ space for cable entry from top with cover (brush mountable).
Top Cover	Monoblock, welded, CD form construction. 20mm spacing above the cabinet top for ventilation. 2 x (300x65 mm) cable entry with cover (brush mountable instead of cover). Fixing possiblity to ceiling (with fixing accessory).
Bottom Chasis	Monoblock, welded, CDx form construction. Fixing points either fixing to floor or raised floor. 2 x (300x65 mm) cable entry with cover (brush mountable instead of cover) on sides. 300 x 65 mm cable entry with brush at rear.
19" profiles	Adjustable, 4 units (2 front, 2 rear). U-marked.
Vertical Cable Organizer	Mountable front left & right vertically (optional).
Front Door Lock	High quality, single point from top and bottom cylindrical locking mechanizm with handle.
Levelling fit & Pulleys	Available (optional).
Loading Capacity	1000 kg max. (42U, TS EN 61587-1).



Ordering Informa	ation						
		Internal		Dimensions	Net Weight		
HCS P/N	Description	Height mm	Width mm	Depth mm	Height mm	Kg	Notes
C10-01686	16U 19" Free Standing Cabinet	547	800	600	873	55	
C10-02086	20U 19" Free Standing Cabinet	902	800	600	1050	65	
C10-03286	32U 19" Free Standing Cabinet	1436	800	600	1584	85	
C10-03686	36U 19" Free Standing Cabinet	1613	800	600	1761	90	
C10-03986	39U 19" Free Standing Cabinet	1747	800	600	1895	94	
C10-04286	42U 19" Free Standing Cabinet	1880	800	600	2028	99	
C10-04486	44U 19" Free Standing Cabinet	1969	800	600	2117	103	
C10-04786	47U 19" Free Standing Cabinet	2102	800	600	2250	108	



Description

HCS DataLine series includes a wide range of high quality racks, cabinets and enclosures, specially designed for structured premise cabling in local area networks (LANs), including distribution and equipment, cross connect cabinets and racks, splice boxes, climate control and many more components for both copper and fiber optic cabling systems.

HCS DataLine 10 800x800 Free Standing Cabinets are suitable for both office environments & equipment rooms, having an attractive design combined with a long-lasting, solid & stable construction, guaranteed by the HCS DataLine Logo & Trademark.

Applications

The special design of HCS DataLine 10 Free Standing Cabinets allows the use of a large variety and types of accessories, including 19" panels, hubs and active equipment, fixed and/or sliding shelves, fan units, power strips, pulleys, grounding and potential equalization bus bars, lighting units, stacking kits, floor fixing kits, cable management panels, and many other 19" devices and accessories.

Qualifications and Approvals

HCS DataLine 10 Free Standing Cabinets are supported by HCS DoubleSafe™ QA Program and they comply to the following standards:

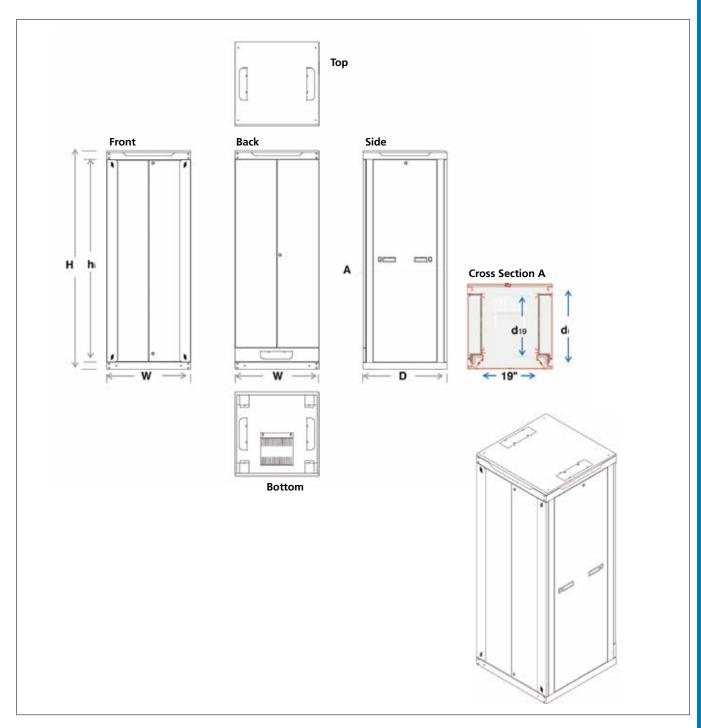
General	Steel Sheets	Powder Coating	Mechanical	Assembly	IT equipment safety	Fan Unit & Power Strips
☐ TS EN 60297-3-100/101/102	☐ DIN EN 10130-91	□ DIN 67530	☐ TS EN 61587-1	☐ TS EN 60917-2-1/-2	☐ TS EN 60950-1	☐ TS EN 60439-1
☐ DIN 41494	☐ DIN EN 10327	☐ ASTM D 2796			☐ IEC 60364-7-707	☐ TS EN 62208
☐ TS EN 60529-1	☐ EREĞLİ 6112	☐ ASTM D 3451				
☐ IP20 (Optional IP 42)						



- ✓ Solid and stable construction- providing support for large loads.
- ✓ Aesthetic & attractive design for use in open office environments.
- ✓ Flat packed design option- providing minimal storage space and saving transportation costs.
- ✓ 800 mm depth enabling easy and comfortable installation of many cables.
- ✓ Sophisticated cable channeling enabling concealed cords routing.
- ✓ Clear u-marking inside the cabinets enabling easy & simple profile installation planning.
- ✓ Removable side panels via handles enabling fast & easy cabinet stacking.
- ✓ Removable side, front and rear doors- allows using cabinet as a relay rack.
- ✓ Adjustable profile positioning inside the cabinets enabling efficient installation of different size devices.
- ✓ Adjustable cable entry allows many cables' entry.
- ✓ Vented top cover- allows passive ventilation.
- ✓ Stackable construction allows to proper installation many cabinets side to side.
- \checkmark PVC stoppers avoid metal surface noice while side panels are mounted.



General Properties	
Material of Construction	Sheet & Galvanized steel. 1.0/1.2/1.5/2.0 mm thickness.
Paint and Color	Special steel finish with electrostatic powder coat, RAL 9005 black. Other colors available upon request.
Front Door	Smoked, secured and tempered glass, two parts, 4 mm. thickness. Opening left & right. 180 degree opening (135 degree when used in row). Interchangable door hinges.
Side Panels	Removable with handles & lockable with slim latch.
Rear Door	Solid metal, Removable and key lockable, 2 parts. 65x300 mm cable entry with cover (brush mountable instead of cover). 180 degree opening (135 degree when used in row). Interchangable door hinges.
Top Chasis	Monoblock, welded, CDx form construction. Fan tray mountable. Vented from sides for ventilation. $2 \times (300 \times 65 \text{ mm})$ space for cable entry from top with cover (brush mountable).
Top Cover	Monoblock, welded, CD form construction. 20mm spacing above the cabinet top for ventilation. $2 \times (300 \times 65 \text{ mm})$ cable entry with cover (brush mountable instead of cover). Fixing possiblity to ceiling (with fixing accessory).
Bottom Chasis	Monoblock, welded, CDx form construction. Fixing points either fixing to floor or raised floor. $2 \times (300x65 \text{ mm})$ cable entry with cover (brush mountable instead of cover) on sides. $300 \times 300 \text{ mm}$ adustable cable entry with brush.
19" profiles	Adjustable, 4 units (2 front, 2 rear). U-marked.
Vertical Cable Organizer	Mountable front left & right vertically (optional).
Front Door Lock	High quality, single point from top and bottom cylindrical locking mechanizm with handle.
Levelling fit & Pulleys	Available (optional).
Loading Capacity	1000 kg max. (42U, TS EN 61587-1).



Ordering Informa	ntion						
		Internal		Dimensions	Net Weight		
HCS P/N	Description	Height mm	Width mm	Depth mm	Height mm	Kg	Notes
C10-03288	32U 19" Free Standing Cabinet	1436	800	800	1584	87,5	
C10-03688	36U 19" Free Standing Cabinet	1613	800	800	1761	95,5	
C10-03988	39U 19" Free Standing Cabinet	1747	800	800	1895	101,0	
C10-04288	42U 19" Free Standing Cabinet	1880	800	800	2028	107,0	
C10-04488	44U 19" Free Standing Cabinet	1969	800	800	2117	111,0	
C10-04788	47U 19" Free Standing Cabinet	2102	800	800	2250	116,5	



Description

HCS DataLine series includes a wide range of high quality racks, cabinets and enclosures, specially designed for structured premise cabling in local area networks (LANs), including distribution and equipment, cross connect cabinets and racks, splice boxes, climate control and many more components for both copper and fiber optic cabling systems.

HCS DataLine 10 800x1000 Free Standing Cabinets are suitable for both office environments & equipment rooms, having an attractive design combined with a long-lasting, solid & stable construction, guaranteed by the HCS DataLine Logo & Trademark.

Applications

The special design of HCS DataLine 10 Free Standing Cabinets allows the use of a large variety and types of accessories, including 19" panels, hubs and active equipment, fixed and/or sliding shelves, fan units, power strips, pulleys, grounding and potential equalization bus bars, lighting units, stacking kits, floor fixing kits, cable management panels, and many other 19" devices and accessories.

Qualifications and Approvals

HCS DataLine 10 Free Standing Cabinets are supported by HCS DoubleSafe™ QA Program and they comply to the following standards:

General	Steel Sheets	Powder Coating	Mechanical	Assembly	IT equipment safety	Fan Unit & Power Strips
☐ TS EN 60297-3-100/101/102	☐ DIN EN 10130-91	□ DIN 67530	☐ TS EN 61587-1	□ TS EN 60917-2-1/-2	☐ TS EN 60950-1	☐ TS EN 60439-1
☐ DIN 41494	☐ DIN EN 10327	☐ ASTM D 2796			□ IEC 60364-7-707	☐ TS EN 62208
☐ TS EN 60529-1	☐ EREĞLİ 6112	☐ ASTM D 3451				
☐ IP20 (Optional IP 42)						



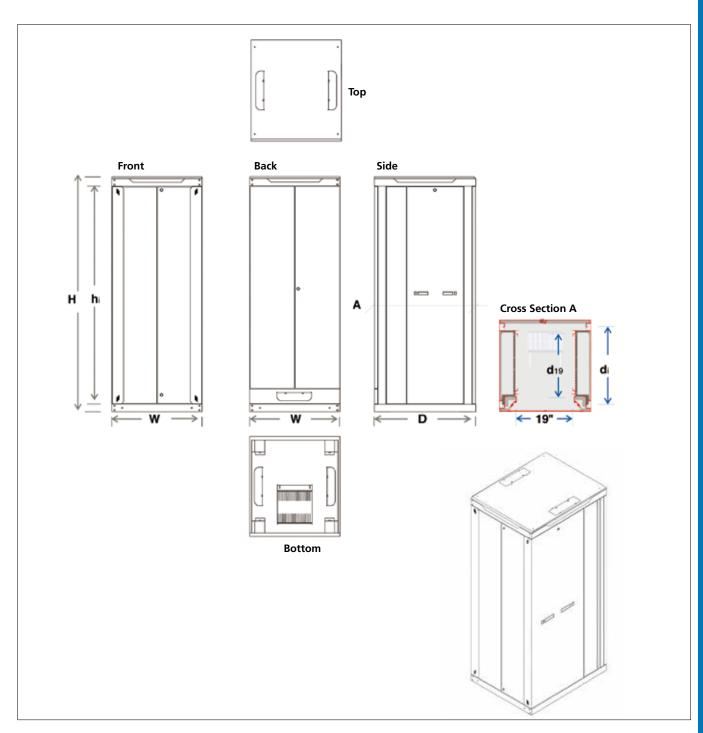
- $\checkmark\,$ Solid and stable construction providing support for large loads.
- ✓ Aesthetic & attractive design for use in open office environments.
- ✓ Flat packed design option providing minimal storage space and saving transportation costs.
- $\checkmark~$ 1000 mm depth enabling easy and comfortable installation of many cables.
- ✓ Sophisticated cable channeling enabling concealed cords routing.
- ✓ Clear u-marking inside the cabinets enabling easy & simple profile installation planning.
- ✓ Removable side panels via handles enabling fast & easy cabinet stacking.
- ✓ Removable side, front and rear doors allows using cabinet as a relay rack.
- ✓ Adjustable profile positioning inside the cabinets enabling efficient installation of different size devices.
- ✓ Adjustable cable entry allows many cables' entry.
- ✓ Vented top cover allows passive ventilation.
- ✓ Stackable construction allows to proper installation many cabinets side to side.
- \checkmark PVC stoppers avoid metal surface noice while side panels are mounted.

DataLine 10

800x1000 Free Standing Cabinets



General Properties	
Material of Construction	Sheet & Galvanized steel. 1.0/1.2/1.5/2.0 mm thickness.
Paint and Color	Special steel finish with electrostatic powder coat, RAL 9005 black. Other colors available upon request.
Front Door	Smoked, secured and tempered glass, two parts, 4 mm. thickness. Opening left & right. 180 degree opening (135 degree when used in row). Interchangable door hinges.
Side Panels	Removable with handles & lockable with slim latch.
Rear Door	Solid metal, Removable and key lockable, 2 parts. 65x300 mm cable entry with cover (brush mountable instead of cover). 180 degree opening (135 degree when used in row). Interchangable door hinges.
Top Chasis	Monoblock, welded, CDx form construction. Fan tray mountable. Vented from sides for ventilation. $2 \times (300x65 \text{ mm})$ space for cable entry from top with cover (brush mountable).
Top Cover	Monoblock, welded, CD form construction. 20mm spacing above the cabinet top for ventilation. $2 \times (300 \times 65 \text{ mm})$ cable entry with cover (brush mountable instead of cover). Fixing possiblity to ceiling (with fixing accessory).
Bottom Chasis	Monoblock, welded, CDx form construction. Fixing points either fixing to floor or raised floor. $4 \times (300 \times 65 \text{ mm})$ cable entry with cover (brush mountable instead of cover) on sides. $300 \times 300 \text{ mm}$ adustable cable entry with brush.
19" profiles	Adjustable, 4 units (2 front, 2 rear). U-marked.
Vertical Cable Organizer	Mountable front left & right vertically (optional).
Front Door Lock	High quality, single point from top and bottom cylindrical locking mechanizm with handle.
Levelling fit & Pulleys	Available (optional).
Loading Capacity	1000 kg max. (42U, TS EN 61587-1).



Ordering Information									
		Internal		Dimensions	Not Weight				
HCS P/N	Description	Height mm	Width mm	Depth mm	Height mm	Net Weight Kg	Notes		
C10-04280	42U 19" Free Standing Cabinet	1880	800	1000	2028	116,0			
C10-04480	44U 19" Free Standing Cabinet	1969	800	1000	2117	120,0			
C10-04780	47U 19" Free Standing Cabinet	2102	800	1000	2250	125,5			



Description

HCS DataLine series includes a wide range of high quality racks, cabinets and enclosures, specially designed for structured premise cabling in local area networks (LANs), including distribution and equipment, cross connect cabinets and racks, splice boxes, climate control and many more components for both copper and fiber optic cabling systems.

HCS DataLine 11 600x1000 Server Cabinets are suitable for both office environments & equipment rooms, having an attractive design combined with a long-lasting, solid & stable construction, guaranteed by the HCS DataLine Logo & Trademark.

Applications

The special design of HCS DataLine 11 Server Cabinets allows the use of a large variety and types of accessories, including 19" panels, hubs and active equipment, fixed and/or sliding shelves, fan units, power strips, pulleys, grounding and potential equalization bus bars, lighting units, stacking kits, floor fixing kits, cable management panels, and many other 19" devices and accessories.

Qualifications and Approvals

HCS DataLine 11 Server Cabinets are supported by HCS DoubleSafe™ QA Program and they comply to the following standards:

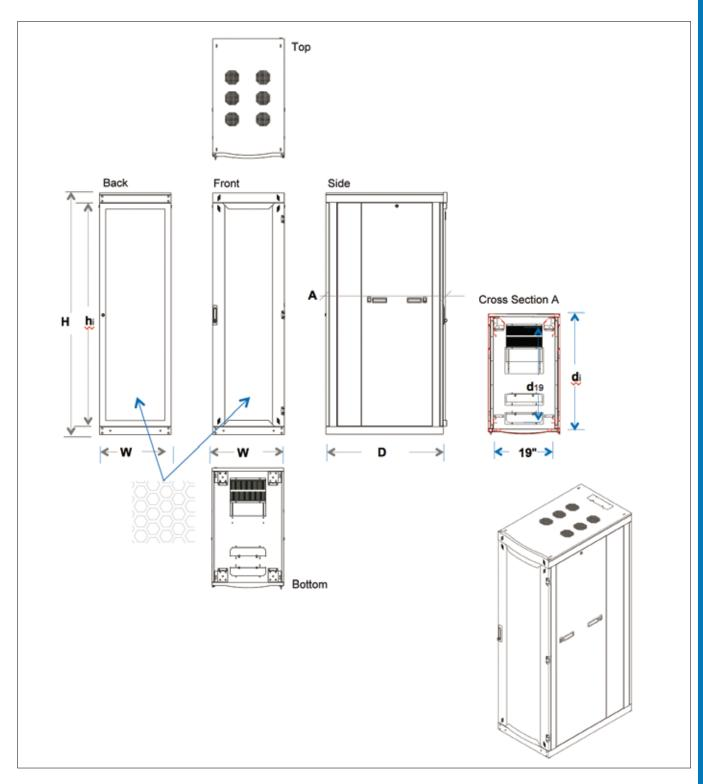
General	Steel Sheets	Powder Coating	Mechanical	Assembly	IT equipment safety	Fan Unit & Power Strips
☐ TS EN 60297-3-100/101/102	☐ DIN EN 10130-91	□ DIN 67530	☐ TS EN 61587-1	□ TS EN 60917-2-1/-2	☐ TS EN 60950-1	☐ TS EN 60439-1
☐ DIN 41494	☐ DIN EN 10327	☐ ASTM D 2796			□ IEC 60364-7-707	☐ TS EN 62208
☐ TS EN 60529-1	☐ EREĞLİ 6112	☐ ASTM D 3451				
☐ IP20 (Optional IP 42)						



- ✓ Solid and stable construction providing support for large loads.
- ✓ Aesthetic & attractive design for use in open office environments.
- ✓ Flat packed design option providing minimal storage space and saving transportation costs.
- ✓ 1000 mm depth enabling easy and comfortable installation of devices.
- ✓ Sophisticated cable channeling enabling concealed cords routing.
- ✓ Clear u-marking inside the cabinets enabling easy & simple profile installation planning.
- ✓ Removable side panels via handles enabling fast & easy cabinet stacking.
- ✓ Removable side, front and rear doors- allows using cabinet as a relay rack.
- ✓ Adjustable profile positioning inside the cabinets enabling efficient installation of different size devices.
- ✓ Adjustable cable entry allows many cables' entry.
- ✓ Vented top cover- allows passive ventilation.
- ✓ Stackable construction allows to proper installation many cabinets side to side.
- ✓ PVC stoppers avoid metal surface noice while side panels are mounted.



General Properties	
Material of Construction	Sheet & Galvanized steel. 1.0/1.2/1.5/2.0 mm thickness.
Paint and Color	Special steel finish with electrostatic powder coat, RAL 9005 black. Other colors available upon request.
Front Door	Solid metal, Oval shaped, nominal 85% perforated, one part. Opening left & right. 180 degree opening (135 degree when used in row). Interchangable door hinges.
Side Panels	Removable with handles & lockable with slim latch.
Rear Door	Solid metal, flat, nominal 85% perforated, one part. Opening left & right. 180 degree opening (135 degree when used in row). Interchangable door hinges.
Top Chasis	Monoblock, welded, CDFx form construction. Fan tray mountable. Vented from sides for ventilation. 300x65 mm space for cable entry from top with cover (brush mountable).
Top Cover	Monoblock, welded, CDF form construction. 20mm spacing above the cabinet top for ventilation. 300x65 mm cable entry with cover (brush mountable instead of cover). Fixing possiblity to ceiling (with fixing accessory).
Bottom Chasis	Monoblock, welded, CDFx form construction. Fixing points either fixing to floor or raised floor. $2 \times (300x65 \text{ mm})$ cable entry with cover (brush mountable instead of cover) in front. $300 \times 300 \text{ mm}$ adustable cable entry with brush in rear.
19" profiles	Adjustable, 4 units (2 front, 2 rear). U-marked.
Vertical Cable Organizer	Mountable on sides & rear vertically (optional).
Front Door Lock	High quality, three-point lockable cylindrical mechanizm with handle.
Levelling fit & Pulleys	Available (optional).
Loading Capacity	1250 kg max. (42U, TS EN 61587-1).



Ordering Informa	tion						
		Internal		Dimensions	Net Weight		
HCS P/N	Description	Height mm	Width mm	Depth mm	Height mm	Kg	Notes
C11-02660	26U 19" Server Cabinet	1169	600	1000	1317	80,0	
C11-03660	36U 19" Server Cabinet	1613	600	1000	1761	87,5	
C11-04260	42U 19" Server Cabinet	1880	600	1000	2028	96,5	
C11-04460	44U 19" Server Cabinet	1969	600	1000	2117	105,0	
C11-04560	45U 19" Server Cabinet	2014	600	1000	2162	109,0	
C11-04760	47U 19" Server Cabinet	2102	600	1000	2250	117,0	



Description

HCS DataLine series includes a wide range of high quality racks, cabinets and enclosures, specially designed for structured premise cabling in local area networks (LANs), including distribution and equipment, cross connect cabinets and racks, splice boxes, climate control and many more components for both copper and fiber optic cabling systems.

HCS DataLine 11 600x1200 Server Cabinets are suitable for both office environments & equipment rooms, having an attractive design combined with a long-lasting, solid & stable construction, guaranteed by the HCS DataLine Logo & Trademark.

Applications

The special design of HCS DataLine 11 Server Cabinets allows the use of a large variety and types of accessories, including 19" panels, hubs and active equipment, fixed and/or sliding shelves, fan units, power strips, pulleys, grounding and potential equalization bus bars, lighting units, stacking kits, floor fixing kits, cable management panels, and many other 19" devices and accessories.

Qualifications and Approvals

HCS DataLine 11 Server Cabinets are supported by HCS DoubleSafe™ QA Program and they comply to the following standards:

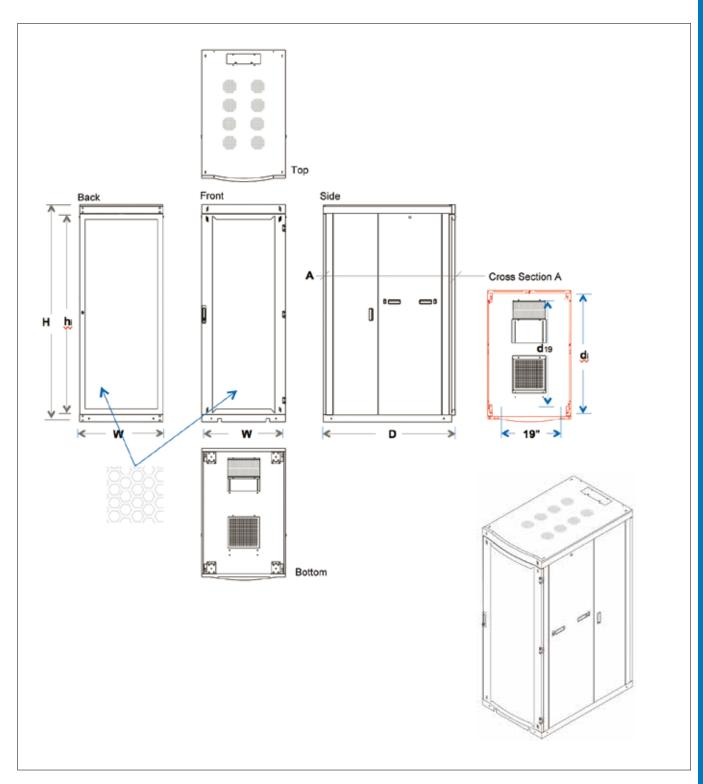
General	Steel Sheets	Powder Coating	Mechanical	Assembly	IT equipment safety	Fan Unit & Power Strips
☐ TS EN 60297-3-100/101/102	☐ DIN EN 10130-91	□ DIN 67530	☐ TS EN 61587-1	□ TS EN 60917-2-1/-2	☐ TS EN 60950-1	☐ TS EN 60439-1
☐ DIN 41494	☐ DIN EN 10327	☐ ASTM D 2796			□ IEC 60364-7-707	☐ TS EN 62208
☐ TS EN 60529-1	☐ EREĞLİ 6112	☐ ASTM D 3451				
☐ IP20 (Optional IP 42)						



- ✓ Solid and stable construction providing support for large loads.
- ✓ Aesthetic & attractive design for use in open office environments.
- ✓ Flat packed design option providing minimal storage space and saving transportation costs.
- \checkmark 1200 mm depth enabling easy and comfortable installation for deep devices (such as blade server).
- ✓ Sophisticated cable channeling enabling concealed cords routing.
- ✓ Clear u-marking inside the cabinets enabling easy & simple profile installation planning.
- ✓ Removable side panels via handles enabling fast & easy cabinet stacking.
- ✓ Removable side, front and rear doors allows using cabinet as a relay rack.
- ✓ Adjustable profile positioning inside the cabinets enabling efficient installation of different size devices.
- ✓ Adjustable cable entry allows many cables' entry.
- ✓ Vented top cover allows passive ventilation.
- $\checkmark\,$ Stackable construction allows to proper installation many cabinets side to side.
- ✓ PVC stoppers avoid metal surface noice while side panels are mounted.



General Properties	
Material of Construction	Sheet & Galvanized steel. 1.0/1.2/1.5/2.0 mm thickness.
Paint and Color	Special steel finish with electrostatic powder coat, RAL 9005 black. Other colors available upon request.
Front Door	Solid metal, Oval shaped, nominal 85% perforated, one part. Opening left & right. 180 degree opening (135 degree when used in row). Interchangable door hinges.
Side Panels	Removable with handles & lockable with slim latch.
Rear Door	Solid metal, flat, nominal 85% perforated, one part. Opening left & right. 180 degree opening (135 degree when used in row). Interchangable door hinges.
Top Chasis	Monoblock, welded, CDFx form construction. Fan tray mountable. Vented from sides for ventilation. 300x65 mm space for cable entry from top with cover (brush mountable). Fixing possibility to ceiling (with fixing accessory).
Top Cover	Monoblock, welded, CDF form construction. 20mm spacing above the cabinet top for ventilation. 300x65 mm cable entry with cover (brush mountable instead of cover). Fixing possiblity to ceiling (with fixing accessory).
Bottom Chasis	Monoblock, welded, CDFx form construction. Fixing points either fixing to floor or raised floor. 300x300 mm perforated ventilation entry (filter mountable) in front. 300 x 300 mm adustable cable entry with brush in rear.
19" profiles	Adjustable, 4 units (2 front, 2 rear). U-marked.
Vertical Cable Organizer	Mountable on sides & rear vertically (optional).
Front Door Lock	High quality, three-point lockable cylindrical mechanizm with handle.
Levelling fit & Pulleys	Available (optional).
Loading Capacity	1250 kg max. (42U, TS EN 61587-1).



Ordering Information									
		Internal		Dimension	Not Weight				
HCS P/N	Description	Height mm	Width mm	Depth mm	Height mm	Net Weight Kg	Notes		
C11-04262	42U 19" Server Cabinet	1880	600	1200	2028	150			
C11-04462	44U 19" Server Cabinet	1969	600	1200	2117	166			
C11-04562	45U 19" Server Cabinet	2014	600	1200	2162	174			
C11-04762	47U 19" Server Cabinet	2102	600	1200	2250	186			



Description

HCS DataLine series includes a wide range of high quality racks, cabinets and enclosures, specially designed for structured premise cabling in local area networks (LANs), including distribution and equipment, cross connect cabinets and racks, splice boxes, climate control and many more components for both copper and fiber optic cabling systems.

HCS DataLine 11 800x1000 Server Cabinets are suitable for both office environments & equipment rooms, having an attractive design combined with a long-lasting, solid & stable construction, guaranteed by the HCS DataLine Logo & Trademark.

Applications

The special design of HCS DataLine 11 Server Cabinets allows the use of a large variety and types of accessories, including 19" panels, hubs and active equipment, fixed and/or sliding shelves, fan units, power strips, pulleys, grounding and potential equalization bus bars, lighting units, stacking kits, floor fixing kits, cable management panels, and many other 19" devices and accessories.

Qualifications and Approvals

HCS DataLine 11 Server Cabinets are supported by HCS DoubleSafe™ QA Program and they comply to the following standards:

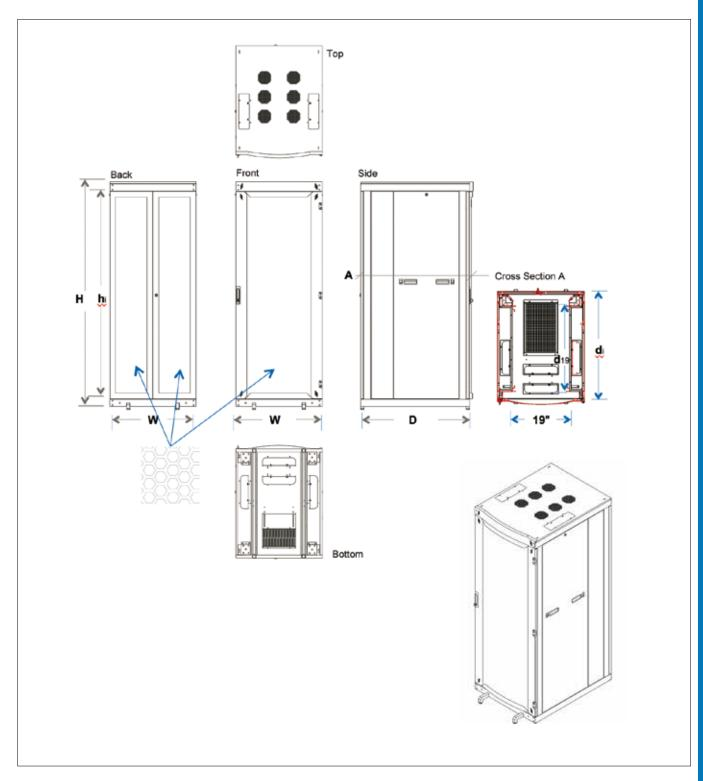
General	Steel Sheets	Powder Coating	Mechanical	Assembly	IT equipment safety	Fan Unit & Power Strips
☐ TS EN 60297-3-100/101/102	☐ DIN EN 10130-91	☐ DIN 67530	☐ TS EN 61587-1	☐ TS EN 60917-2-1/-2	☐ TS EN 60950-1	☐ TS EN 60439-1
☐ DIN 41494	☐ DIN EN 10327	☐ ASTM D 2796			☐ IEC 60364-7-707	☐ TS EN 62208
☐ TS EN 60529-1	☐ EREĞLİ 6112	☐ ASTM D 3451				
☐ IP20 (Optional IP 42)						



- ✓ Solid and stable construction providing support for large loads.
- ✓ Aesthetic & attractive design for use in open office environments.
- ✓ Flat packed design option providing minimal storage space and saving transportation costs.
- $\checkmark~$ 1000 mm depth enabling easy and comfortable installation of devices.
- ✓ Sophisticated cable channeling enabling concealed cords routing.
- ✓ Clear u-marking inside the cabinets enabling easy & simple profile installation planning.
- ✓ Removable side panels via handles enabling fast & easy cabinet stacking.
- ✓ Removable side, front and rear doors allows using cabinet as a relay rack.
- ✓ Adjustable profile positioning inside the cabinets enabling efficient installation of different size devices.
- ✓ Adjustable cable entry allows many cables' entry.
- ✓ Vented top cover allows passive ventilation.
- ✓ Stackable construction allows to proper installation many cabinets side to side.
- \checkmark PVC stoppers avoid metal surface noice while side panels are mounted.



General Properties						
Material of Construction	Sheet & Galvanized steel. 1.0/1.2/1.5/2.0 mm thickness.					
Paint and Color	Special steel finish with electrostatic powder coat, RAL 9005 black. Other colors available upon request.					
Front Door	Solid metal, Oval shaped, nominal 85% perforated, one part. Opening left & right. 180 degree opening (135 degree when used in row). Interchangable door hinges. 2 part door option is available upon request.					
Side Panels	Removable with handles & lockable with slim latch.					
Rear Door	Solid metal, flat, nominal 85% perforated, 2 parts. Opening left & right. 180 degree opening (135 degree when used in row). Interchangable door hinges.					
Top Chasis	Monoblock, welded, CDFx form construction. Fan tray mountable. Vented from sides for ventilation. 2 x (300x65 mm) space for cable entry from top with cover (brush mountable). Fixing possibility to ceiling (with fixing accessory).					
Top Cover	Monoblock, welded, CDF form construction. 20mm spacing above the cabinet top for ventilation. $2 \times (300 \times 65)$ mm) cable entry with cover (brush mountable instead of cover). Fixing possiblity to ceiling (with fixing accessory).					
Bottom Chasis	Monoblock, welded, CDFx form construction. Fixing points either fixing to floor or raised floor. $4 \times (300 \times 65 \text{ mm})$ cable entry with cover (brush mountable instead of cover) in front and sides. $300 \times 300 \text{ mm}$ adustable cable entry with brush in rear.					
19" profiles	Adjustable, 4 units (2 front, 2 rear). U-marked.					
Vertical Cable Organizer	Mountable in front (left&right), on sides & rear vertically (optional).					
Front Door Lock	High quality, three-point lockable cylindrical mechanizm with handle.					
Levelling fit & Pulleys	Available (optional).					
Loading Capacity	1250 kg max. (42U, TS EN 61587-1).					



Ordering Information										
HCS P/N	Description	Internal Height mm	Dimensions			Not Weight				
			Width mm	Depth mm	Height mm	Net Weight Kg	Notes			
C11-04280	42U 19" Server Cabinet	1880	800	1000	2028	140				
C11-04480	44U 19" Server Cabinet	1969	800	1000	2117	150				
C11-04580	45U 19" Server Cabinet	2014	800	1000	2162	155				
C11-04780	47U 19" Server Cabinet	2102	800	1000	2250	165				



Description

HCS DataLine series includes a wide range of high quality racks, cabinets and enclosures, specially designed for structured premise cabling in local area networks (LANs), including distribution and equipment, cross connect cabinets and racks, splice boxes, climate control and many more components for both copper and fiber optic cabling systems.

HCS DataLine 11 800x1200 Server Cabinets are suitable for both office environments & equipment rooms, having an attractive design combined with a long-lasting, solid & stable construction, guaranteed by the HCS DataLine Logo & Trademark.

Applications

The special design of HCS DataLine 11 Server Cabinets allows the use of a large variety and types of accessories, including 19" panels, hubs and active equipment, fixed and/or sliding shelves, fan units, power strips, pulleys, grounding and potential equalization bus bars, lighting units, stacking kits, floor fixing kits, cable management panels, and many other 19" devices and accessories.

Qualifications and Approvals

HCS DataLine 11 Server Cabinets are supported by HCS DoubleSafe™ QA Program and they comply to the following standards:

General	Steel Sheets	Powder Coating	Mechanical	Assembly	IT equipment safety	Fan Unit & Power Strips
☐ TS EN 60297-3-100/101/102	☐ DIN EN 10130-91	☐ DIN 67530	☐ TS EN 61587-1	☐ TS EN 60917-2-1/-2	☐ TS EN 60950-1	☐ TS EN 60439-1
☐ DIN 41494	☐ DIN EN 10327	☐ ASTM D 2796			☐ IEC 60364-7-707	☐ TS EN 62208
☐ TS EN 60529-1	☐ EREĞLİ 6112	☐ ASTM D 3451				
☐ IP20 (Optional IP 42)						

800x1200 Server Cabinets



Benefits & Features

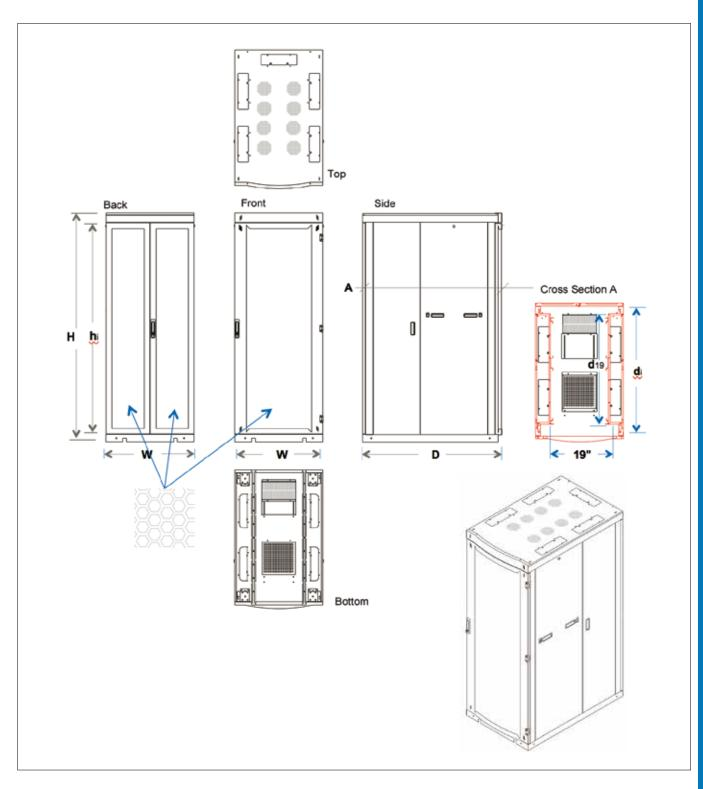
- ✓ Solid and stable construction providing support for large loads.
- ✓ Aesthetic & attractive design for use in open office environments.
- $\checkmark \ \ \mathsf{Flat} \ \mathsf{packed} \ \mathsf{design} \ \mathsf{option} \ \mathsf{-} \ \mathsf{providing} \ \mathsf{minimal} \ \mathsf{storage} \ \mathsf{space} \ \mathsf{and} \ \mathsf{saving} \ \mathsf{transportation} \ \mathsf{costs}.$
- ✓ 1200 mm depth enabling easy and comfortable installation for deep devices (such as blade server).
- ✓ Sophisticated cable channeling enabling concealed cords routing.
- ✓ Clear u-marking inside the cabinets enabling easy & simple profile installation planning.
- ✓ Removable side panels via handles enabling fast & easy cabinet stacking.
- ✓ Removable side, front and rear doors allows using cabinet as a relay rack.
- ✓ Adjustable profile positioning inside the cabinets enabling efficient installation of different size devices.
- ✓ Adjustable cable entry allows many cables' entry.
- ✓ Vented top cover allows passive ventilation.
- ✓ Stackable construction allows to proper installation many cabinets side to side.
- $\ensuremath{\checkmark}$ PVC stoppers avoid metal surface noice while side panels are mounted.

800x1200 Server Cabinets



General Properties	
Material of Construction	Sheet & Galvanized steel. 1.0/1.2/1.5/2.0 mm thickness.
Paint and Color	Special steel finish with electrostatic powder coat, RAL 9005 black. Other colors available upon request.
Front Door	Solid metal, Oval shaped, nominal 85% perforated, one part. Opening left & right. 180 degree opening (135 degree when used in row). Interchangable door hinges.
Side Panels	Removable with handles & lockable with slim latch.
Rear Door	Solid metal, flat, nominal 85% perforated, one part. Opening left & right. 180 degree opening (135 degree when used in row). Interchangable door hinges.
Top Chasis	Monoblock, welded, CDFx form construction. Fan tray mountable. Vented from sides for ventilation. 300x65 mm space for cable entry from top with cover (brush mountable). Fixing possiblity to ceiling (with fixing accessory).
Top Cover	Monoblock, welded, CDF form construction. 20mm spacing above the cabinet top for ventilation. 300x65 mm cable entry with cover (brush mountable instead of cover). Fixing possiblity to ceiling (with fixing accessory).
Bottom Chasis	Monoblock, welded, CDFx form construction. Fixing points either fixing to floor or raised floor. 300x300 mm perforated ventilation entry (filter mountable) in front. 2 x (300x65 mm) space for cable entry from top with cover (brush mountable) on sides. 300 x 300 mm adustable cable entry with brush in rear.
19" profiles	Adjustable, 4 units (2 front, 2 rear). U-marked.
Vertical Cable Organizer	Mountable in front (left&right), on sides & rear vertically (optional).
Front Door Lock	High quality, three-point lockable cylindrical mechanizm with handle.
Levelling fit & Pulleys	Available (optional).
Loading Capacity	1250 kg max. (42U, TS EN 61587-1).

800x1200 Server Cabinets



Ordering Informa	tion						
		Internal		Dimensions	•	Net Weight	
HCS P/N	Description	Height mm	Width mm	Depth mm	Height mm	Kg	Notes
C11-04282	42U 19" Server Cabinet	1880	800	1200	2028	156	
C11-04482	44U 19" Server Cabinet	1969	800	1200	2117	172	
C11-04582	45U 19" Server Cabinet	2014	800	1200	2162	180	
C11-04782	47U 19" Server Cabinet	2102	800	1200	2250	190	

Cabinet Accessories



Description

HCS DataLine series includes a wide range of high quality racks, cabinets and enclosures, specially designed for structured premise cabling in local area networks (LANs), including distribution and equipment, cross connect cabinets and racks, splice boxes, climate control and many more components for both copper and fiber optic cabling systems.

HCS DataLine Cabinets Accessories are compatible with all HCS DataLine Cabinets, providing an extensive range of accessories making HCS DataLine Cabinets extremely versatile, user-friendly and efficient.

All HCS DataLine accessories have an attractive design combined with a long-lasting, solid & stable construction, guaranteed by the HCS DataLine Logo & Trademark.

Applications

The large variety of HCS DataLine Cabinets Accessories enables using HCS DataLine Cabinets for endless LAN and telephone applications, including copper and fiber optic cabling systems.

Shelves





Ordering Information					Availability			
HCS P/N	Description	Loading Capacity	Colour	SOHO Wall Mount	Wall Mount	Free Standing	Server	
C00-01A12	19",½U D=200mm Fixed Shelf, Vented,Front 2 Fixing Points	15 Kg max.	Grey	All	All	All	All	
C00-01A13	19" 1U D=200mm Fixed Shelf, Vented,Front 4 Fixing Points	15 Kg max.	Grey	All	All	All	All	
C00-01A01	19" 1U D=250mm Fixed Shelf, Vented,Front 4 Fixing Points	20 Kg max.	Grey	D400	All	All	All	
C00-01A14	19" 1U D=250mm Fixed Shelf, Vented,Front 4 Fixing Points	20 Kg max.	Black	D400	All	All	All	
C00-01A02	19" 1U D=350mm Fixed Shelf, Vented,Front 4 Fixing Points	20 Kg max.	Grey	NA	D450 D560	All	All	
C00-01A15	19" 1U D=350mm Fixed Shelf, Vented,Front 4 Fixing Points	20 Kg max.	Black	NA	D450 D560	All	All	
C00-01A24	19" 1U D=450mm Fixed Shelf, Vented,Front 4 Fixing Points	20 Kg max.	Grey	NA	D560	All	All	
C00-01A03	19" 1U D=450mm Fixed Shelf, Vented,Front 4 Fixing Points	20 Kg max.	Black	NA	D560	All	All	
C00-01A04	19" 1U D=550mm Fixed Shelf, Vented,Front 4 Fixing Points	20 Kg max.	Black	NA	NA	All	All	
C00-01A06	19" 2U D=350mm Fixed Shelf, Vented,Front 4 Fixing Points	35 Kg max.	Grey	NA	D450 D560	All	All	
C00-01A16	19" 2U D=350mm Fixed Shelf, Vented,Front 4 Fixing Points	35 Kg max.	Black	NA	D450 D560	All	All	
C00-01A07	19" 2U D=450mm Fixed Shelf, Vented,Front 4 Fixing Points	30 Kg max.	Black	NA	D560	All	All	
C00-01A08	19" 2U D=550mm Fixed Shelf, Vented,Front 4 Fixing Points	25 Kg max.	Black	NA	NA	All	All	
C00-01A19	19" 1U D=350mm Adjustable Fixed Shelf, Vented,Front 4 Fixing Points	30 Kg max.	Grey	NA	D450 D560	All	All	
C00-01A20	19" 1U D=450mm Adjustable Fixed Shelf, Vented,Front 4 Fixing Points	25 Kg max.	Black	NA	D560	All	All	
C00-01A21	19" 1U D=550mm Adjustable Fixed Shelf, Vented,Front 4 Fixing Points	20 Kg max.	Black	NA	NA	All	All	
C00-01A09	19" 2U D=450mm Adjustable Fixed Shelf, Vented,Front 4 Fixing Points	50 Kg max.	Black	NA	D560	All	All	
C00-01A10	19" 2U D=550mm Adjustable Fixed Shelf, Vented,Front 4 Fixing Points	45 Kg max.	Black	NA	NA	All	All	
C00-01A11	19" 2U D=650mm Adjustable Fixed Shelf, Vented,Front 4 Fixing Points	40 Kg max.	Black	NA	NA	D800, D1000	All	
C00-01B02	19" 1/2U Fixed Shelf For Cabinets D600mm, Vented, Front/Rear 4 Fixing Points	40 Kg max.	Black	NA	D560	D600	NA	
C00-01B13	19" 1/2U Fixed Shelf For Cabinets D600mm, Vented, Front/Rear 4 Fixing Points	40 Kg max.	Grey	NA	D560	D600	NA	
C00-01B03	19" 1/2U Fixed Shelf For Cabinets D800mm, Vented, Front/Rear 4 Fixing Points	30 Kg max.	Black	NA	NA	D800	NA	
C00-01B04	19" ½U Fixed Shelf For Cabinets D1000mm, Vented,Front/Rear 4 Fixing Points	30 Kg max.	Black	NA	NA	D1000	D1000	

	2	R)	
			3	
ŀ		L	5	
r			1	
ŀ		4	2	
	,	ì	1	
	1	١	4	
ķ			Į	
			,	

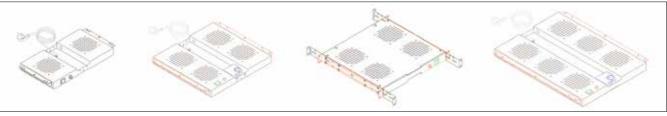
Ordering Information					Availability			
HCS P/N	Description	Loading Capacity	Colour	SOHO Wall Mount	Wall Mount	Free Stan- ding	Server	
C00-01B06	19" ½U Fixed Shelf, For Cabinets D600mm,Vented,Front/Rear 4 Fixing Points With Support Profile	50 Kg max.	Black	NA	NA	D600	NA	
C00-01B07	19" ½U Fixed Shelf, For Cabinets D800mm,Vented,Front/Rear 4 Fixing Points With Support Profile	45 Kg max.	Black	NA	NA	D800	NA	
C00-01B08	19" ½U Fixed Shelf, For Cabinets D1000mm,Vented,Front/Rear 4 Fixing Points With Support Profile	40 Kg max.	Black	NA	NA	D1000	D1000	
C00-01B09	19" 1U Heavy Duty Adjustable Fixed Shelf For Cabinets D600mm Vented, Front/Rear 8 Fixing Points, With Support Profile	100 Kg max.	Black	NA	NA	D600, D800	NA	
C00-01B10	19" 1U Heavy Duty Adjustable Fixed Shelf For Cabinets D800mm Vented, Front/Rear 8 Fixing Points, With Support Profile	90 Kg max.	Black	NA	NA	D800, D1000	D1000	
C00-01B11	19" 1U Heavy Duty Adjustable Fixed Shelf For Cabinets D1000mm Vented, Front/Rear 8 Fixing Points, With Support Profile	80 Kg max.	Black	NA	NA	D1000, D1200	D1000, D1200	
C00-01C10	1/2U Sliding Shelf, For Cabinets D600mm, 4 Fixing Points, Vented, Rail Locked	40 Kg max.	Grey	NA	D560	D600	NA	
C00-01C02	1/2U Sliding Shelf, For Cabinets D600mm, 4 Fixing Points, Vented, Rail Locked	40 Kg max.	Black	NA	D560	D600	NA	
C00-01C03	1/2U Sliding Shelf, For Cabinets D800mm, 4 Fixing Points, Vented, Rail Locked	35 Kg max.	Black	NA	NA	D800	NA	
C00-01C04	1/2U Sliding Shelf, For Cabinets D1000mm , 4 Fixing Points, Vented , Rail Locked	30 Kg max.	Black	NA	NA	D1000	D1000	
C00-01C05	19" 1U Heavy Duty Adjustable Sliding Shelf For Cabinets D600mm, 8 Fixing Points, Vented , With Support Profile, Rail Locked	90 Kg max.	Black	NA	NA	D600, D800	NA	
C00-01C06	19" 1U Heavy Duty Adjustable Sliding Shelf For Cabinets D800mm, 8 Fixing Points, Vented , With Support Profile, Rail Locked	80 Kg max.	Black	NA	NA	D800, D1000	D1000	
C00-01C07	19" 1U Heavy Duty Adjustable Sliding Shelf For Cabinets D1000mm, 8 Fixing Points, Vented , With Support Profile, Rail Locked	70 Kg max.	Black	NA	NA	D1000, D1200	D1000, D1200	
C00-01C08	1U Sliding Heavy Duty Telescobic Cable Carrying Mechanizm (750Mm Opening)	-	Black	NA	NA	D600, D800, D1000, D1200	D1000, D1200	
C00-01A22	1U Shelf Back Mounting Support, Adjustable, L250mm (For 19" 1U Rack Mount Shelfs, Galvanized Steel Sheet)							
C00-01A23	1U Shelf Back Mounting Support, Adjustable, L350mm (For 19" 1U Rack Mount Shelfs, Galvanized Steel Sheet)							
C00-01A17	2U Shelf Back Mounting Support, Adjustable, L250mm (For 19" 2U Rack Mount Shelfs, Galvanized Steel Sheet)							
C00-01A18	2U Shelf Back Mounting Support, Adjustable, L350mm (For 19" 2U Rack Mount Shelfs, Galvanized Steel Sheet)							

Drawers

Ordering Information					Availability		
HCS P/N	Description	Depth (mm)	Loading Capacity	SOHO Wall Mount	Wall Mount	Free Standing	Server
C00-01D01	Dataline™ 1U 19", D=350mm, Keyboard Drawer With Lock,Grey	350	30	NA	D560	D600, D800, D1000, D1200	D1000, D1200
C00-01D02	Dataline™ 2U 19", D=550mm, Depth Adjustable Drawer With Lock,Black	550	40	NA	NA	D800, D1000, D1200	D1000, D1200
C00-01D03	Dataline™ 3U 19", D=550mm, Depth Adjustable Drawer With Lock,Black	550	50	NA	NA	D800, D1000, D1200	D1000, D1200

Fan Units





O	 Inform	. :

Ordering init	Simulation .			
HCS P/N	Description	Additional Items Included	Availability	Notes
C00-02A01	Ventilation Unit With 1-Fan 240V AC. Without Thermostat, Grey	On&off switch and circuit breaker	Wall Mount	
C00-02A02	Ventilation Unit With 1-Fan 240V AC. Without Thermostat, Grey	On&off switch and circuit breaker	Wall Mount	
C00-02B01	Ventilation Unit With 1-Fan 240V AC. With Thermostat,Grey	On&off switch and circuit breaker	Wall Mount	
C00-02B02	Ventilation Unit With 2-Fan 240V AC. With Thermostat, Grey	On&off switch and circuit breaker	Wall Mount	
C00-02B11	Ventilation Unit With 4/2-Fan 240V AC. With Thermostat,Black	On&off switch and circuit breaker	Free Standing	
C00-02B03	Ventilation Unit With 4-Fan 240V AC AND. With Thermostat,Black	On&off switch and circuit breaker	Free Standing	
C00-02B08	Ventilation Unit With 6-Fan 240V AC AND. With Thermostat,Black	On&off switch and circuit breaker	Free Standing & Server	(Depth ≥ 1000 mm)
C00-02B12	Ventilation Unit With 6/2-Fan 240V AC AND.with Thermostat,Black	On&off switch and circuit breaker	Free Standing & Server	(Depth ≥ 1000 mm)
C00-02B14	Ventilation Unit With 6/4-Fan 240V AC AND. With Thermostat,Black	On&off switch and circuit breaker	Free Standing & Server	(Depth ≥ 1000 mm)
C00-02C01	Ventilation Unit With 2-Fans (240V AC) AND. With Thermostat.1U 19" Grey	On&off switch and circuit breaker	Wall Mount&Free Standing & Server	Horizontal Mounted
C00-02C02	Ventilation Unit With 4-Fans (240V AC) AND. With Thermostat.1U 19" Black	On&off switch and circuit breaker	Wall Mount&Free Standing & Server	Horizontal Mounted
C00-02C03	Ventilation Unit With 6-Fans (240V AC) AND. With Thermostat.1U 19" Black	On&off switch and circuit breaker	Wall Mount&Free Standing & Server	Horizontal Mounted
C00-02D01	Ventilation Unit With 2-Fans (240V AC) AND. With Thermostat.3U 19" .Black	On&off switch and circuit breaker	Wall Mount&Free Standing & Server	Vertically Mounted
C00-02D02	Ventilation Unit With 3-Fans (240V AC) AND. With Thermostat.3U 19" .Black	On&off switch and circuit breaker	Wall Mount&Free Standing & Server	Vertically Mounted
C00-02D03	Ventilation Unit With 2-Fans (240V AC) AND. With Thermostat.5U 19".Black	On&off switch and circuit breaker	Wall Mount&Free Standing & Server	Vertically Mounted
C00-02D04	Ventilation Unit With 4-Fans (240V AC) AND. With Thermostat.10U 19".Black	On&off switch and circuit breaker	Wall Mount&Free Standing & Server	Vertically Mounted
C00-02D05	Ventilation Unit With 6-Fans (240V AC) AND. With Thermostat.14U 19".Black	On&off switch and circuit breaker	Wall Mount&Free Standing & Server	Vertically Mounted

Power Strips



Ordering In	formation				
HCS P/N	Description	Socket Type	Grounding	Additional Items Included	Notes
C00-03A01	3 Ways Power Strip	Schuko	Yes	On&off switch	
C00-03A02	6 Ways Power Strip	Schuko	Yes	On&off switch	
C00-03B01	3 Ways Power Strip, 19" mounting panel.	Schuko	Yes	On&off switch	
C00-03B02	6 Ways Power Strip, 19" mounting panel.	Schuko	Yes	On&off switch	
C00-03C01	3 Ways Power Strip, 19" Aluminum housing.	Schuko	Yes	On&off switch and1x16A circuit breaker	
C00-03C02	4 Ways Power Strip, 19" Aluminum housing.	Schuko	Yes	On&off switch and 1x16A circuit breaker	
C00-03C03	6 Ways Power Strip, 19" Aluminum housing.	Schuko	Yes	On&off switch and1x16A circuit breaker	
C00-03C04	8 Ways Power Strip, 19" Aluminum housing.	C13 IEC 320	Yes	On&off switch and1x16A circuit breaker	
C00-03C05	9 Ways Power Strip, 19" Double Aluminum housing	Schuko	Yes	On&off switch and1x20A circuit breaker	
C00-03C06	12 Ways Power Strip, 19" Double Aluminum housing	Schuko	Yes	On&off switch and1x20A circuit breaker	
C00-03C07	15 Ways Power Strip, 19" Double Aluminum housing	Schuko	Yes	On&off switch and1x20A circuit breaker	
C00-03C08	5 Ways Power Strip, 19" Aluminum housing.	UK	Yes	On&off switch and 1x16A circuit breaker	
C00-03C09	9 Ways Power Strip, 19" Double Aluminum housing	UK	Yes	On&off switch and1x16A circuit breaker	
C00-03D01	9 Ways Power Strip, 19" Aluminum housing, Vertically Mounted.	Schuko	Yes	On&off switch and1x20A circuit breaker	
C00-03D02	12 Ways Power Strip, 19" Aluminum housing, Vertically Mounted.	Schuko	Yes	On&off switch and1x20A circuit breaker	
C00-03D03	18 Ways Power Strip, 19" Aluminum housing, Vertically Mounted.	Schuko	Yes	On&off switch and3x16A circuit breaker	
C00-03D04	24 Ways Power Strip, 19" Aluminum housing, Vertically Mounted.	Schuko	Yes	On&off switch and3x16A circuit breaker	
C00-03E01	3 Ways Power Strip, 19" Aluminum housing.	UPS	Yes	On&off switch and 1x16A circuit breaker	
C00-03E02	4 Ways Power Strip, 19" Aluminum housing.	UPS	Yes	On&off switch and 1x16A circuit breaker	
C00-03E03	6 Ways Power Strip, 19" Aluminum housing.	UPS	Yes	On&off switch and 1x16A circuit breaker	
C00-03F01	9 Ways Power Strip, 19" Aluminum housing, Vertically Mounted.	UPS	Yes	On&off switch and1x20A circuit breaker	
C00-03F02	12 Ways Power Strip, 19" Aluminum housing, Vertically Mounted.	UPS	Yes	On&off switch and1x20A circuit breaker	
C00-03F03	18 Ways Power Strip, 19" Aluminum housing, Vertically Mounted.	UPS	Yes	On&off switch and3x16A circuit breaker	
C00-03F04	24 Ways Power Strip, 19" Aluminum housing, Vertically Mounted.	UPS	Yes	On&off switch and3x16A circuit breaker	

Castors & Levelling Feet and Accessories




Ordering In	formation				
HCS P/N	Description	Quantity	Maks.Load Capacity (kg/pcs)	Suitable Cabinet Type	Notlar
C00-04A01	Set of 4 x Castor group - 2 with breaking system.	4	25	Wall Mount	-
C00-04B01	Set of 4 x Castor group - 2 with breaking system.	4	60	Wall Mount	-
C00-04B02	Set of 4 x Castor group - 2 with breaking system.	4	150	Free Standing	-
C00-04B03	Set of 4 x Castor group - 2 with breaking system.	4	250	Free Standing & Server	-
C00-04D01	Set of 4 x M6 adjustable levelling feet	4	-	Wall Mount	-
C00-04E01	Set of 4 x M8 adjustable levelling feet.	4	-	Free Standing	-
C00-04F01	Set of 4 x M10 adjustable levelling feet, PVC based.	4	-	Server	-
C00-04F03	Set of 2 adjustable stabilizer set for server cabinets (2 pcs)	2	-	Server	-

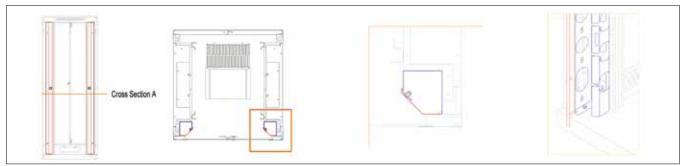
Screws & Mounting Accessories



Ordering Info	ormation			
HCS P/N	Description	Quantity	Additional Items Included	Notes
C00-05A01	M6 set (cage & nut & washer)	4	-	-
C00-05A02	M6 set (cage & nut & washer)	20	-	-
C00-05A03	M6 set (cage & nut & washer)	50	-	-
C00-05B01	M6x65 mm Sleeve Anchor Wall Mounting Set	4	-	Wall Mount Cabinets
C00-05B02	M8x65 mm Sleeve Anchor Wall Mounting Set	4	-	Wall Mount Cabinets
C00-05C01	M6x65 mm Pipe Type Anchor Wall Mounting Kit	4	-	Wall Mount Cabinets
C00-05C02	M8x65 mm Pipe Type Anchor Wall Mounting Kit	4	-	Wall Mount Cabinets

Vertical Cable Organizers





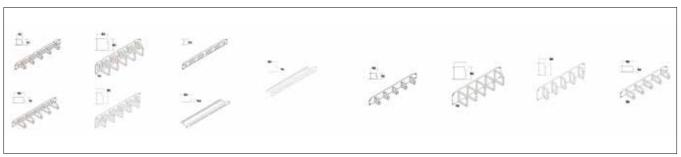
020	lorina	Infor	nation

Ordering In	Ordering Information							
HCS P/N	Description	Suitable Cabinet Type	Mounting Area	Additional Items Included	Notes			
C00-08A01	32U Vertical cable organizer	Width ≥ 800 mm	Front or rear; left and right	With closing cover	-			
C00-08A02	36U Vertical cable organizer	Width ≥ 800 mm	Front or rear; left and right	With closing cover	-			
C00-08A03	39U Vertical cable organizer	Width ≥ 800 mm	Front or rear; left and right	With closing cover	-			
C00-08A04	42U Vertical cable organizer	Width ≥ 800 mm	Front or rear; left and right	With closing cover	-			
C00-08A05	44U Vertical cable organizer	Width ≥ 800 mm	Front or rear; left and right	With closing cover	-			
C00-08A06	45U Vertical cable organizer	Width ≥ 800 mm	Front or rear; left and right	With closing cover	-			
C00-08A07	47U Vertical cable organizer	Width ≥ 800 mm	Front or rear; left and right	With closing cover	-			
C00-08B01	16U Vertical cable organizer	Depth ≥ 800 mm	Rear & side	-	-			
C00-08B02	20U Vertical cable organizer	Depth ≥ 800 mm	Rear & side	-	-			
C00-08B03	22U Vertical cable organizer	Depth ≥ 800 mm	Rear & side	-	-			
C00-08B04	26U Vertical cable organizer	Depth ≥ 800 mm	Rear & side	-	-			
C00-08B05	32U Vertical cable organizer	Depth ≥ 800 mm	Rear & side	-	-			
C00-08B06	36U Vertical cable organizer	Depth ≥ 800 mm	Rear & side	-	-			
C00-08B07	39U Vertical cable organizer	Depth ≥ 800 mm	Rear & side	-	-			
C00-08B08	42U Vertical cable organizer	Depth ≥ 800 mm	Rear & side	-	-			
C00-08B09	44U Vertical cable organizer	Depth ≥ 800 mm	Rear & side	-	-			
C00-08B10	45U Vertical cable organizer	Depth ≥ 800 mm	Rear & side	-	-			
C00-08B11	47U Vertical cable organizer	Depth ≥ 800 mm	Rear & side	-	-			
C00-08C01	32U Vertical cable organizer	Width & Depth ≥ 800 mm	side	-	-			
C00-08C02	36U Vertical cable organizer	Width & Depth ≥ 800 mm	side	-	-			
C00-08C03	39U Vertical cable organizer	Width & Depth ≥ 800 mm	side	-	-			
C00-08C04	42U Vertical cable organizer	Width & Depth ≥ 800 mm	side	-	-			
C00-08C05	44U Vertical cable organizer	Width & Depth ≥ 800 mm	side	-	-			
C00-08C06	45U Vertical cable organizer	Width & Depth ≥ 800 mm	side	-	-			
C00-08C07	47U Vertical cable organizer	Width & Depth ≥ 800 mm	side	-	-			
C00-08D01	32U Vertical cable organizer	Width & Depth ≥ 800 mm	side	With Railed Closing Cover	-			
C00-08D02	36U Vertical cable organizer	Width & Depth ≥ 800 mm	side	With Railed Closing Cover	-			
C00-08D03	39U Vertical cable organizer	Width & Depth ≥ 800 mm	side	With Railed Closing Cover	-			
C00-08D04	42U Vertical cable organizer	Width & Depth ≥ 800 mm	side	With Railed Closing Cover	-			
C00-08D05	44U Vertical cable organizer	Width & Depth ≥ 800 mm	side	With Railed Closing Cover	-			
C00-08D06	45U Vertical cable organizer	Width & Depth ≥ 800 mm	side	With Railed Closing Cover	-			
C00-08D07	47U Vertical cable organizer	Width & Depth ≥ 800 mm	side	With Railed Closing Cover	-			
C00-08E01	Cabinet top entry connection module (300x65 mm)	-	Top chasis	With closing cover	-			
C00-08E02	Cabinet top entry connection module (300x65 mm)	-	Top chasis	Telescobic & With closing cover	-			

HES Cabling Systems

Horizontal Cable Organizer






Ordering Inf	Ordering Information						
HCS P/N	Description	Hook & Ring (pcs)	Colour	Hook & Ring Size (mm)	Notes		
C00-09A01	Cable Organizer, 1U, Plastic Hook	5	Black RAL 9005	44*88	-		
C00-09A02	Cable Organizer, 1U, Metal Hook	5	Black RAL 9005	44*88	-		
C00-09A17	Cable Organizer, 1U, Metal Hook, Solid Panel	5	Black RAL 9005	44*88	-		
C00-09A09	Cable Organizer, 1U, Metal Hook	5	Black RAL 9005	44*44	-		
C00-09A18	Cable Organizer, 1U, Metal Hook, Solid Panel	5	Black RAL 9005	44*44	-		
C00-09A13	Cable Organizer, 1U, Metal Hook, Brushed	5	Black RAL 9005	44*88	-		
C00-09A07	Cable Organizer Tray, 1U, Brushed, No Hook	-	Black RAL 9005	-	-		
C00-09A03	Cable Organizer, 2U, Metal Hook	5	Black RAL 9005	88*88	-		
C00-09A10	Cable Organizer, 2U, Metal Hook	10	Black RAL 9005	44*88	-		
C00-09A06	Cable Organizer Tray, ½U, With Brush And Clamping, No Hook	-	Black RAL 9005	-	-		
C00-09A12	Cable Organizer Tray, 1U, With Brush And Clamping, No Hook	-	Black RAL 9005	-	-		
C00-09B01	1U D=400Mm Depth Cable Organizer	-	Black RAL 9005	-	-		
C00-09B02	1U D=600Mm Depth Cable Organizer	-	Black RAL 9005	-	-		
C00-09B03	1U D=800Mm Depth Cable Organizer	-	Black RAL 9005	-	-		
C00-09B04	1U D=1000Mm Depth Cable Organizer	-	Black RAL 9005	-	-		
C00-09C01	Ring, 1U (44X44mm), Metal Hook	1	Black RAL 9005	44*44	-		
C00-09C02	Ring, 1U (44X88mm), Metal Hook	1	Black RAL 9005	44*88	-		
C00-09C03	Ring, 2U (88X88mm), Metal Hook	1	Black RAL 9005	88*88	-		

19" Blank Panels and Cable Entry Accessories



Ordering Ir	formation				
HCS P/N	Description	Material	Color	Additional Items Included	Notes
C00-10A01	1U 19" Blank Panel	Steel Sheet	Black RAL 9005	-	-
C00-10A02	2U 19" Blank Panel	Steel Sheet	Black RAL 9005	-	-
C00-10A03	3U 19" Blank Panel	Steel Sheet	Black RAL 9005	-	-
C00-10A04	4U 19" Blank Panel	Steel Sheet	Black RAL 9005	-	-
C00-10A05	5U 19" Blank Panel	Steel Sheet	Black RAL 9005	-	-
C00-10A06	6U 19" Blank Panel	Steel Sheet	Black RAL 9005	-	-
C00-10B01	1U 19" Blank Panel, vented	Steel Sheet	Black RAL 9005	-	-
C00-10B02	2U 19" Blank Panel, vented	Steel Sheet	Black RAL 9005	-	-
C00-10B03	3U 19" Blank Panel, vented	Steel Sheet	Black RAL 9005	-	-
C00-10C01	Cable entry hole cover, metal, for wall mount cabinets	Steel Sheet	Grey RAL 7035	-	-
C00-10C02	Cable entry hole cover, metal, adjustable, for wall mount cabinets	Steel Sheet	Grey RAL 7035	-	-
C00-10C03	Cable entry hole cover, brush type, for wall mount cabinets	-	Black RAL 9005	-	-
C00-10D01	Cable entry hole cover, metal, for free standing cabinets	Steel Sheet	Black RAL 9005	-	-
C00-10D02	Cable entry hole cover, perforated metal, for free standing cabinets	Steel Sheet	Black RAL 9005	-	-
C00-10D03	Cable entry hole cover, brush type, for free standing cabinets, 100x320 mm	-	Black RAL 9005	-	-
C00-10D04	Cable entry hole cover, brush type, for free standing cabinets, 320x320 mm	-	Black RAL 9005	-	-
C00-10D05	Brush for cable entry hole cover, for free standing cabinets, 100X320 mm	-	Black RAL 9005	_	-

Grounding Kits




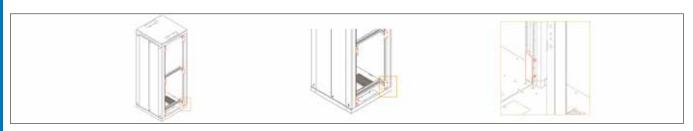
Ordering In	formation			
HCS P/N	Description	Qty	Additional Items Included	Notes
C00-06A01	Grounding kit for wall mounting cabinets.	1 Set	-	-
C00-06A02	Grounding kit for free standing cabinets.	1 Set	-	-
C00-06A03	Grounding kit for server cabinets.	1 Set	-	-
C00-06B01	19" Earthing Leads And Potential Equalisation Bar,	1 Set	2x15mm2, L=450mm, In=10kA	-
C00-06B02	19" Earthing Leads And Potential Equalisation Bar,	1 Set	3x20mm2, L=1000mm, In=20kA	VERTICALLY MOUNTED
C00-06B03	19" Earthing Leads And Potential Equalisation Bar,	1 Set	3x20mm2, L=1500mm, In=20kA	VERTICALLY MOUNTED

Lighting Modules					
Ordering Info	ormation				
HCS P/N	Description	Qty	Voltage & Power Consumption	Additional Items Included	Notes
C00-07A01	Lighting Kit, manuel, with on/off switch	1	220Vac, 35W	-	-
C00-07B01	Lighting Kit, automatic, with on/off switch	1	220Vac, 35W	Door switch	-

		Plinths		
Ordering Info	rmation			
HCS P/N	Description	Suitable Cabinet Size	Additional Items Included	Notes
C00-11A01	Plinth, 100 mm	600x600 mm	-	-
C00-11A02	Plinth, 100 mm	600x800 mm	-	-
C00-11A03	Plinth, 100 mm	800x800 mm	-	-
C00-11A04	Plinth, 100 mm	600x1000 mm	-	-
C00-11A05	Plinth, 100 mm	800x1000 mm	-	-

Cabinet Baying Kit and Floor Fixing Accessories





Ordering In	formation			
HCS P/N	Description	Quantity	Additional Items Included	Notes
C00-12A01	Cabinet baying kit, galvanized	6 pcs	-	-
C00-12A02	Cabinet L-form bottom chasis floor fixing kit, M8.	4 pcs	-	-
C00-12B01	Cabinet top chasis - U form ceiling fixing kit, galvanized, width = 600 mm cabinets	1 pcs	-	-
C00-12B02	Cabinet top chasis - U form ceiling fixing kit, galvanized, width = 800 mm cabinets	1 pcs	-	-
C00-12C01	Cabinet bottom chasis - Z form floor earthquake set, width = 600 mm cabinets	2 pcs	-	-
C00-12C02	Cabinet bottom chasis - Z form floor earthquake set, width = 800 mm cabinets	2 pcs	-	-
C00-12C03	Cabinet bottom chasis - Z form floor earthquake set, width = 1000 mm cabinets	2 pcs	-	-
C00-12D01	Cabinet bottom chasis raised floor fixing kit, width = 600 mm cabinets	2 pcs	-	-
C00-12D02	Cabinet bottom chasis raised floor fixing kit, width = 800 mm cabinets	2 pcs	-	-
C00-12D03	Cabinet bottom chasis raised floor fixing kit, width = 1000 mm cabinets	2 ncs	_	_

HCS P/N	Description	Page No
C20-00764	7U 19" Wall Mount Cabinet	19
C20-00764	9U 19" Wall Mount Cabinet	19
C20-00304	12U 19" Wall Mount Cabinet	19
C20-01204	15U 19" Wall Mount Cabinet	19
C20-01304	18U 19" Wall Mount Cabinet	19
C20-01804	7U 19" Wall Mount Cabinet	23
C20-00765	9U 19" Wall Mount Cabinet	23
C20-00965	12U 19" Wall Mount Cabinet	23
	15U 19" Wall Mount Cabinet	23
C20-01565 C20-01865	18U 19" Wall Mount Cabinet	23
C20-01863	7U 19" Wall Mount Cabinet	23
C20-00966	9U 19" Wall Mount Cabinet	27
C20-01266	12U 19" Wall Mount Cabinet	27
C20-01566	15U 19" Wall Mount Cabinet	27
C21-00553	5U 19" SOHO Wall Mount Cabinet	31
C21-00753	7U 19" SOHO Wall Mount Cabinet	31
C21-00953	9U 19" SOHO Wall Mount Cabinet	31
C21-01253	12U 19" SOHO Wall Mount Cabinet	31
C21-00554	5U 19" SOHO Wall Mount Cabinet	31
C21-00754	7U 19" SOHO Wall Mount Cabinet	31
C21-00954	9U 19" SOHO Wall Mount Cabinet	31
C21-01254	12U 19" SOHO Wall Mount Cabinet	31
C21-00733	7U 10" SOHO Wall Mount Cabinet	35
C10-01666	16U 19" Free Standing Cabinet	39
C10-02066	20U 19" Free Standing Cabinet	39
C10-02266	22U 19" Free Standing Cabinet	39
C10-02666	26U 19" Free Standing Cabinet	39
C10-03266	32U 19" Free Standing Cabinet	39
C10-03666	36U 19" Free Standing Cabinet	39
C10-03966	39U 19" Free Standing Cabinet	39
C10-04266	42U 19" Free Standing Cabinet	39
C10-04466	44U 19" Free Standing Cabinet	39
C10-04766	47U 19" Free Standing Cabinet	39
C10-02668	26U 19" Free Standing Cabinet	43
C10-03268	32U 19" Free Standing Cabinet	43
C10-03668	36U 19" Free Standing Cabinet	43
C10-03968	39U 19" Free Standing Cabinet	43
C10-04268	42U 19" Free Standing Cabinet	43
C10-04468	44U 19" Free Standing Cabinet	43
C10-04768	47U 19" Free Standing Cabinet	43
C10-01660	16U 19" Free Standing Cabinet	47
C10-02060	20U 19" Free Standing Cabinet	47
C10-02260	22U 19" Free Standing Cabinet	47
C10-02660	26U 19" Free Standing Cabinet	47
C10-03260	32U 19" Free Standing Cabinet	47
C10-03660	36U 19" Free Standing Cabinet	47
C10-03960	39U 19" Free Standing Cabinet	47
C10-04260	42U 19" Free Standing Cabinet	47
C10-04460	44U 19" Free Standing Cabinet	47
C10-04760	47U 19" Free Standing Cabinet	47
C10-01686	16U 19" Free Standing Cabinet	51
C10-01086	20U 19" Free Standing Cabinet	51
C10-02086	32U 19" Free Standing Cabinet	51
C10-03286	36U 19" Free Standing Cabinet	51
C10-03086	39U 19" Free Standing Cabinet	51
C10-03986	42U 19" Free Standing Cabinet	51
C 10-04280	420 15 Tree standing Cabinet	51

HCS P/N	Description	Page No
C10-04486	44U 19" Free Standing Cabinet	51
C10-04786	47U 19" Free Standing Cabinet	51
C10-03288	32U 19" Free Standing Cabinet	55
C10-03688	36U 19" Free Standing Cabinet	55
C10-03988	39U 19" Free Standing Cabinet	55
C10-04288	42U 19" Free Standing Cabinet	55
C10-04488	44U 19" Free Standing Cabinet	55
C10-04788	47U 19" Free Standing Cabinet	55
C10-04280	42U 19" Free Standing Cabinet	59
C10-04480	44U 19" Free Standing Cabinet	59
C10-04780	47U 19" Free Standing Cabinet	59
C11-02660	26U 19" Server Cabinet	63
C11-03660	36U 19" Server Cabinet	63
C11-04260	42U 19" Server Cabinet	63
C11-04460	44U 19" Server Cabinet	63
C11-04460	45U 19" Server Cabinet	63
C11-04360	47U 19" Server Cabinet	63
C11-04760	42U 19" Server Cabinet	67
C11-04262	44U 19" Server Cabinet	67
C11-04462	45U 19" Server Cabinet	67
C11-04762	47U 19" Server Cabinet	67
C11-04280	42U 19" Server Cabinet	71
C11-04480	44U 19" Server Cabinet	71
C11-04580	45U 19" Server Cabinet	71
C11-04780	47U 19" Server Cabinet	71
C11-04282	42U 19" Server Cabinet	75
C11-04482	44U 19" Server Cabinet	75
C11-04582	45U 19" Server Cabinet	75
C11-04782	47U 19" Server Cabinet	75
C00-01A12	19",½U D=200mm Fixed Shelf, Vented,Front 2 Fixing Points	77
C00-01A13	19" 1U D=200mm Fixed Shelf, Vented,Front 4 Fixing Points	77
C00-01A01	19" 1U D=250mm Fixed Shelf, Vented,Front 4 Fixing Points	77
C00-01A14	19" 1U D=250mm Fixed Shelf, Vented,Front 4 Fixing Points	77
C00-01A02	19" 1U D=350mm Fixed Shelf, Vented,Front 4 Fixing Points	77
C00-01A15	19" 1U D=350mm Fixed Shelf, Vented,Front 4 Fixing Points	77
C00-01A24	19" 1U D=450mm Fixed Shelf, Vented,Front 4 Fixing Points	77
C00-01A03	19" 1U D=450mm Fixed Shelf, Vented,Front 4 Fixing Points	77
C00-01A04	19" 1U D=550mm Fixed Shelf, Vented,Front 4 Fixing Points	77
C00-01A06	19" 2U D=350mm Fixed Shelf, Vented,Front 4 Fixing Points	77
C00-01A16	19" 2U D=350mm Fixed Shelf, Vented,Front 4 Fixing Points	77
C00-01A07	19" 2U D=450mm Fixed Shelf, Vented,Front 4 Fixing Points	77
C00-01A08	19" 2U D=550mm Fixed Shelf, Vented,Front 4 Fixing Points	77
C00-01A19	19" 1U D=350mm Adjustable Fixed Shelf, Vented,Front 4 Fixing Points	77
C00-01A20	19" 1U D=450mm Adjustable Fixed Shelf, Vented,Front 4 Fixing Points	77
C00-01A21	19" 1U D=550mm Adjustable Fixed Shelf, Vented,Front 4 Fixing Points	77
C00-01A09	19" 2U D=450mm Adjustable Fixed Shelf, Vented,Front 4 Fixing Points	77
C00-01A10	19" 2U D=550mm Adjustable Fixed Shelf, Vented,Front 4 Fixing Points	77
C00-01A11	19" 2U D=650mm Adjustable Fixed Shelf, Vented,Front 4 Fixing Points	77
C00-01B02	19" ½U Fixed Shelf For Cabinets D600mm, Vented,Front/Rear 4 Fixing Points	77
C00-01B13	19" ½U Fixed Shelf For Cabinets D600mm, Vented,Front/Rear 4 Fixing Points	77
C00-01B03	19" ½U Fixed Shelf For Cabinets D800mm, Vented,Front/Rear 4 Fixing Points	77
C00-01B04	19" ½U Fixed Shelf For Cabinets D1000mm, Vented,Front/Rear 4 Fixing Points	77
C00-01B06	19" ½U Fixed Shelf, For Cabinets D600mm, Vented, Front/Rear 4 Fixing Points With Support Profile	78
C00-01B07	19" ½U Fixed Shelf, For Cabinets D800mm, Vented, Front/Rear 4 Fixing Points With Support Profile	78
C00-01B08	19" ½U Fixed Shelf, For Cabinets D1000mm, Vented, Front/Rear 4 Fixing Points With Support Profile	78
C00-01B09	19" 1U Heavy Duty Adjustable Fixed Shelf For Cabinets D600mm Vented, Front/Rear 8 Fixing Points, With Support Profile	78

HCS P/N	Description	Page No
C00-01B10	19" 1U Heavy Duty Adjustable Fixed Shelf For Cabinets D800mm Vented, Front/Rear 8 Fixing Points, With Support Profile	78
C00-01B11	19" 1U Heavy Duty Adjustable Fixed Shelf For Cabinets D1000mm Vented, Front/Rear 8 Fixing Points, With Support Profile	78
C00-01C10	1/2U Sliding Shelf, For Cabinets D600mm , 4 Fixing Points, Vented , Rail Locked	78
C00-01C02	1/2U Sliding Shelf, For Cabinets D600mm , 4 Fixing Points, Vented , Rail Locked	78
C00-01C03	½U Sliding Shelf, For Cabinets D800mm , 4 Fixing Points, Vented , Rail Locked	78
C00-01C04	1/2U Sliding Shelf, For Cabinets D1000mm , 4 Fixing Points, Vented , Rail Locked	78
C00-01C05	19" 1U Heavy Duty Adjustable Sliding Shelf For Cabinets D600mm, 8 Fixing Points, Vented, With Support Profile, Rail Locked	78
C00-01C06	19" 1U Heavy Duty Adjustable Sliding Shelf For Cabinets D800mm, 8 Fixing Points, Vented, With Support Profile, Rail Locked	78
C00-01C07	19" 1U Heavy Duty Adjustable Sliding Shelf For Cabinets D1000mm, 8 Fixing Points, Vented, With Support Profile, Rail Locked	78
C00-01C08	1U Sliding Heavy Duty Telescobic Cable Carrying Mechanizm (750Mm Opening)	78
C00-01A22	1U Shelf Back Mounting Support, Adjustable, L250mm (For 19" 1U Rack Mount Shelfs, Galvanized Steel Sheet)	78
C00-01A23	1U Shelf Back Mounting Support, Adjustable, L350mm (For 19" 1U Rack Mount Shelfs, Galvanized Steel Sheet)	78
C00-01A17	2U Shelf Back Mounting Support, Adjustable, L250mm (For 19" 2U Rack Mount Shelfs, Galvanized Steel Sheet)	78
C00-01A18	2U Shelf Back Mounting Support, Adjustable, L350mm (For 19" 2U Rack Mount Shelfs, Galvanized Steel Sheet)	78
C00-01D01	Dataline™ 1U 19", D=350mm, Keyboard Drawer With Lock, Grey	78
C00-01D02	Dataline™ 2U 19", D=550mm, Depth Adjustable Drawer With Lock, Black	78
C00-01D03	Dataline™ 3U 19", D=550mm, Depth Adjustable Drawer With Lock,Black	78
C00-02A01	Ventilation Unit With 1-Fan 240V AC. Without Thermostat, Grey	79
C00-02A02	Ventilation Unit With 1-Fan 240V AC. Without Thermostat, Grey	79
C00-02B01	Ventilation Unit With 1-Fan 240V AC. With Thermostat, Grey	79
C00-02B01	Ventilation Unit With 2-Fan 240V AC. With Thermostat, Grey	79
		79 79
C00-02B11	Ventilation Unit With 4/2-Fan 240V AC. With Thermostat, Black	
C00-02B03	Ventilation Unit With 4-Fan 240V AC AND. With Thermostat, Black	79
C00-02B08	Ventilation Unit With 6-Fan 240V AC AND. With Thermostat, Black	79
C00-02B12	Ventilation Unit With 6/2-Fan 240V AC AND.with Thermostat, Black	79
C00-02B14	Ventilation Unit With 6/4-Fan 240V AC AND. With Thermostat,Black	79
C00-02C01	Ventilation Unit With 2-Fans (240V AC) AND. With Thermostat.1U 19" Grey	79
C00-02C02	Ventilation Unit With 4-Fans (240V AC) AND. With Thermostat.1U 19" Black	79
C00-02C03	Ventilation Unit With 6-Fans (240V AC) AND. With Thermostat.1U 19" Black	79
C00-02D01	Ventilation Unit With 2-Fans (240V AC) AND. With Thermostat.3U 19" .Black	79
C00-02D02	Ventilation Unit With 3-Fans (240V AC) AND. With Thermostat.3U 19" .Black	79
C00-02D03	Ventilation Unit With 2-Fans (240V AC) AND. With Thermostat.5U 19".Black	79
C00-02D04	Ventilation Unit With 4-Fans (240V AC) AND. With Thermostat.10U 19".Black	79
C00-02D05	Ventilation Unit With 6-Fans (240V AC) AND. With Thermostat.14U 19".Black	79
C00-03A01	3 Ways Power Strip	80
C00-03A02	6 Ways Power Strip	80
C00-03B01	3 Ways Power Strip, 19" mounting panel.	80
C00-03B02	6 Ways Power Strip, 19" mounting panel.	80
C00-03C01	3 Ways Power Strip, 19" Aluminum housing.	80
C00-03C02	4 Ways Power Strip, 19" Aluminum housing.	80
C00-03C03	6 Ways Power Strip, 19" Aluminum housing.	80
C00-03C04	8 Ways Power Strip, 19" Aluminum housing.	80
C00-03C05	9 Ways Power Strip, 19" Double Aluminum housing	80
C00-03C06	12 Ways Power Strip, 19" Double Aluminum housing	80
C00-03C07	15 Ways Power Strip, 19" Double Aluminum housing	80
C00-03C08	5 Ways Power Strip, 19" Aluminum housing.	80
C00-03C09	9 Ways Power Strip, 19" Double Aluminum housing	80
C00-03D01	9 Ways Power Strip, 19" Aluminum housing, Vertically Mounted.	80
C00-03D02	12 Ways Power Strip, 19" Aluminum housing, Vertically Mounted.	80
C00-03D03	18 Ways Power Strip, 19" Aluminum housing, Vertically Mounted.	80
C00-03D04	24 Ways Power Strip, 19" Aluminum housing, Vertically Mounted.	80
C00-03E01	3 Ways Power Strip, 19" Aluminum housing.	80
C00-03E02	4 Ways Power Strip, 19" Aluminum housing.	80
C00-03E03	6 Ways Power Strip, 19" Aluminum housing.	80
C00-03E03	9 Ways Power Strip, 19" Aluminum housing, Vertically Mounted.	80
C00-03F02	12 Ways Power Strip, 19" Aluminum housing, Vertically Mounted.	80
200 051 02	. = 1.339. 3.161 Sulp, 13 / harmitan nooning, vertically Mounted.	00

C00-9993 18 Ways Power Strp, 19" Aluminum houring, Ventrally Mourined. 80	HCS P/N	Description	Page No
C00-05402 34 (Meys Power Strip, 19" Aluminum Incusing, Vertically Mourated. 80		·	
COO-04801 Set of 4 x Castor group - 2 with breaking system. 81		, , ,	
C00-04805 Set of 4 x Castor group - 2 with breaking system. 81			
COO-94802 Set of a K. Cator group - 2 with breaking system. 81			
C00-04803 Set of 4 x Castor group - 2 with breaking system. 81			
C00-04001 Set of 4 x M8 adjustable levelling feet 81 C00-04010 Set of 4 x M8 adjustable levelling feet 81 C00-04013 Set of 4 x M0 adjustable levelling feet, PVC based. 81 C00-0403 M0 Set (cage & nut & washer) 81 C00-0501 M6 Set (cage & nut & washer) 81 C00-0503 M0 Set (cage & nut & washer) 81 C00-0503 M0 Set (cage & nut & washer) 81 C00-0503 M0 Set (cage & nut & washer) 81 C00-0580 M0 Set (cage & nut & washer) 81 C00-0580 M0 Set (cage & nut & washer) 81 C00-0580 M0 Set (cage & nut & washer) 81 C00-0580 M0 Set (cage & nut & washer) 81 C00-0580 M0 Set (cage & nut & washer) 81 C00-0580 M0 Set (cage & nut & washer) 81 C00-0580 M0 Set (cage & nut & washer) 81 C00-0580 M0 Set (cage & nut & washer) 81 C00-0580 M0 Set (cage & nut & washer) 81 C00-0580 M0 Set (cage & nut & washer) 81 C00-0580 M0 Set (cage & nut & washer) 81 C00-0580 M0 Set (cage & nut & washer) 82 C00-0580 M0 Set (cage & nut & washer) 82 C		3,	
C00-04801 Set of 4 x M8 adjuntable levelling feet, PC based. S1			
COO-04801 Set of 4 x M10 adjustable levelling feet, PVC based. 81 COO-04803 Set of 2 adjustable stabilizers set for server cabinets (2 pcs) 81 COO-05804 Moser (cage & nut & washer) 81 COO-05802 Moser (cage & nut & washer) 81 COO-05803 Mose (cage & nut & washer) 81 COO-05804 MoseS mm Bleeve Anchor Wall Mounting Set 81 COO-05802 MissS mm Bleeve Anchor Wall Mounting Set 81 COO-05802 MissS mm Bleeve Anchor Wall Mounting Set 81 COO-05802 MissS mm Bleeve Anchor Wall Mounting Set 81 COO-05802 MissS mm Bleeve Anchor Wall Mounting Set 81 COO-05802 MissS mm Bleeve Anchor Wall Mounting Set 81 COO-05804 32 U Vertical cable cognitizer 82 COO-06804 32 U Vertical cable cognitizer 82 COO-06803 33U Meritaal cable cognitizer 82 COO-06804 43U Vertical cable cognitizer 82 COO-06803 43U Vertical cable cognitizer 82 COO-06804 43U Vertical cable cognitizer 82 <		,	
COD-05401			
COO 05A01 M6 set Cage & nut & washer) 81 COO 05A02 M6 set Cage & nut & washer) 81 COO-05A03 M6 set Cage & nut & washer) 81 COO-05A03 M6x65 mm Sleeve Anchor Wall Mounting Set 81 COO-05C01 M6x65 mm Sleeve Anchor Wall Mounting Set 81 COO-05C01 M6x65 mm Pipe Type Anchor Wall Mounting Kit 81 COO-05A01 32U Vertical cable organizer 82 COO-06A01 32U Vertical cable organizer 82 COO-06A03 30U Vertical cable organizer 82 COO-06A04 41U Vertical cable organizer 82 COO-06A05 41U Vertical cable organizer 82 COO-06A06 41U Vertical cable organizer 82 COO-06A07 41U Vertical cable organizer 82 COO-06A06 41U Vertical cable organizer 82 COO-06A07 21U Vertical cable organizer 82 COO-06A03 22U Vertical cable organizer 82 COO-06A03 22U Vertical cable organizer 82 COO-06A03 22U Vertical cable organizer 82			
C00-05A02 M6 set (cage & runt & washer) 81 C00-05A03 M5 set (cage & runt & washer) 81 C00-05B01 M6x65 rms Sleeve Anchor Wall Mounting Set 81 C00-05B01 M6x65 rms Sleeve Anchor Wall Mounting Set 81 C00-05C01 M6x65 rms Pipe Type Anchor Wall Mounting Kit 81 C00-05C02 M6x65 rms Pipe Type Anchor Wall Mounting Kit 81 C00-05C03 M8x65 rms Pipe Type Anchor Wall Mounting Kit 81 C00-05C04 M8x65 rms Pipe Type Anchor Wall Mounting Kit 81 C00-05C03 M8x65 rms Pipe Type Anchor Wall Mounting Kit 81 C00-05C04 M8x65 rms Pipe Type Anchor Wall Mounting Kit 81 C00-05C04 M8x65 rms Pipe Type Anchor Wall Mounting Kit 82 C00-05C04 M8x65 rms Pipe Type Anchor Wall Mounting Kit 82 C00-05C04 M8x65 rms Pipe Type Anchor Wall Mounting Kit 82 C00-05C04 M8x65 rms Pipe Type Anchor Wall Mounting Kit 82 C00-05C04 M8x65 rms Pipe Type Anchor Wall Mounting Kit 82 C00-05C04 M8x65 rms Pipe Type Anchor Wall Mounting Kit 82 C00-05C04 </td <td></td> <td></td> <td></td>			
COO-05A03 M6 set (cage & ruch & wanher) 81 COO-05B01 M6x55 mm Sleeve Anchor Wall Mounting Set 81 COO-05C01 M6x55 mm Pipe Type Anchor Wall Mounting Kit 81 COO-05C02 M6x55 mm Pipe Type Anchor Wall Mounting Kit 81 COO-05C02 M6x55 mm Pipe Type Anchor Wall Mounting Kit 81 COO-05A04 35U Vertical cable organizer 82 COO-05A03 30U Vertical cable organizer 82 COO-05A04 44U Vertical cable organizer 82 COO-05A04 44U Vertical cable organizer 82 COO-05A04 44U Vertical cable organizer 82 COO-05A04 44U Vertical cable organizer 82 COO-05A04 45U Vertical cable organizer 82 COO-05A04 45U Vertical cable organizer 82 COO-05B04 25U Vertical cable organizer 82 COO-05B05 25U Vertical cable organizer 82 COO-05B06 25U Vertical cable organizer 82 COO-05B07 25U Vertical cable organizer 82 COO-05B08 25U Vertical cable organizer			
C00-05801 M6x65 mm Sleeve Anchor Wall Mounting Set 81 C00-05802 M8x65 mm Sleeve Anchor Wall Mounting Set 81 C00-05C01 M8x65 mm Pip Eype Anchor Wall Mounting Kit 81 C00-05C02 M8x65 mm Pip Eype Anchor Wall Mounting Kit 81 C00-06A01 32U Vertical cable organizer 82 C00-06A03 39U Vertical cable organizer 82 C00-06A04 42U Vertical cable organizer 82 C00-06A04 42U Vertical cable organizer 82 C00-06A04 42U Vertical cable organizer 82 C00-06A04 42U Vertical cable organizer 82 C00-06A07 47U Vertical cable organizer 82 C00-06A07 47U Vertical cable organizer 82 C00-06B02 20U Vertical cable organizer 82 C00-06B03 22U Vertical cable organizer 82 C00-06B03 22U Vertical cable organizer 82 C00-06B03 22U Vertical cable organizer 82 C00-06B03 22U Vertical cable organizer 82 C00-06B03 22U Vertical cable organizer			
C00-05802 M8x65 mm Ripe Type Anchor Wall Mounting Kit 81 C00-05C01 M6x65 mm Ripe Type Anchor Wall Mounting Kit 81 C00-05C02 M8x65 mm Ripe Type Anchor Wall Mounting Kit 81 C00-08A03 38U Vertical cable organizer 82 C00-08A04 38U Vertical cable organizer 82 C00-08A05 48U Vertical cable organizer 82 C00-08A07 48U Vertical cable organizer 82 C00-08A07 47U Vertical cable organizer 82 C00-08A07 47U Vertical cable organizer 82 C00-08A08 20U Vertical cable organizer 82 C00-08B01 16U Vertical cable organizer 82 C00-08B02 22U Vertical cable organizer 82 C00-08B03 32U Vertical cable organizer 82 C00-08B04 36U Vertical cable organizer 82 C00-08B05 39U Vertical cable organizer 82 C00-08B07 39U Vertical cable organizer 82 C00-08B08 49U Vertical cable organizer 82 C00-08B09 49U Vertical cable organizer 8			
COO-05C01 M6x65 mm Pipe Type Anchor Wall Mounting Kit 81 COO-05C02 M8x65 mm Pipe Type Anchor Wall Mounting Kit 81 COO-08A03 32U Vertical cable organizer 82 COO-08A03 39U Vertical cable organizer 82 COO-08A04 42U Vertical cable organizer 82 COO-08A05 44U Vertical cable organizer 82 COO-08A06 45U Vertical cable organizer 82 COO-08A07 47U Vertical cable organizer 82 COO-08A07 47U Vertical cable organizer 82 COO-08A09 20U Vertical cable organizer 82 COO-08B01 16U Vertical cable organizer 82 COO-08B02 20U Vertical cable organizer 82 COO-08B03 32U Vertical cable organizer 82 COO-08B04 35U Vertical cable organizer 82 COO-08B05 35U Vertical cable organizer 82 COO-08B07 35U Vertical cable organizer 82 COO-08B08 45U Vertical cable organizer 82 COO-08B09 47U Vertical cable organizer 82 <td></td> <td>•</td> <td></td>		•	
C00-05C02 M8x65 mm Pipe Type Anchor Wall Mounting Kit 81 C00-08A03 32U Vertical cable organizer 82 C00-08A03 39U Vertical cable organizer 82 C00-08A04 42U Vertical cable organizer 82 C00-08A05 44U Vertical cable organizer 82 C00-08A06 45U Vertical cable organizer 82 C00-08A07 47U Vertical cable organizer 82 C00-08A08 16U Vertical cable organizer 82 C00-08A09 20U Vertical cable organizer 82 C00-08A00 20U Vertical cable organizer 82 C00-08A00 20U Vertical cable organizer 82 C00-08A00 32U Vertical cable organizer 82 C00-08A00 32U Vertical cable organizer 82 C00-08A00 32U Vertical cable organizer 82 C00-08B00 32U Vertical cable organizer 82 C00-08B01 32U Vertical cable organizer 82 C00-08B02 45U Vertical cable organizer 82 C00-08B03 42U Vertical cable organizer 82		, and the second	
C00-08A01 32U Vertical cable organizer 82 C00-08A02 36U Vertical cable organizer 82 C00-08A03 39U Vertical cable organizer 82 C00-08A04 42U Vertical cable organizer 82 C00-08A05 44U Vertical cable organizer 82 C00-08A06 45U Vertical cable organizer 82 C00-08A07 47U Vertical cable organizer 82 C00-08B01 16U Vertical cable organizer 82 C00-08B02 20U Vertical cable organizer 82 C00-08B03 25U Vertical cable organizer 82 C00-08B04 26U Vertical cable organizer 82 C00-08B05 25U Vertical cable organizer 82 C00-08B06 35U Vertical cable organizer 82 C00-08B07 25U Vertical cable organizer 82 C00-08B08 45U Vertical cable organizer 82 C00-08B09 45U Vertical cable organizer 82 C00-08B01 45U Vertical cable organizer 82 C00-08B03 35U Vertical cable organizer 82 C00-08B			
COO-08A02 36U Vertical cable organizer 82 COO-08A03 39U Vertical cable organizer 82 COO-08A04 42U Vertical cable organizer 82 COO-08A05 44U Vertical cable organizer 82 COO-08A07 45U Vertical cable organizer 82 COO-08A07 47U Vertical cable organizer 82 COO-08B08 20U Vertical cable organizer 82 COO-08B09 20U Vertical cable organizer 82 COO-08B09 22U Vertical cable organizer 82 COO-08B09 32U Vertical cable organizer 82 COO-08B09 39U Vertical cable organizer 82 COO-08B09 39U Vertical cable organizer 82 COO-08B01 45U Vertical cable organizer 82 COO-08B02 45U Vertical cable organizer 82 COO-08B03 42U Vertical cable organizer 82 COO-08C01 32U Vertical cable organizer 82 COO-08C02 39U Vertical cable organizer 82 COO-08C03 39U Vertical cable organizer 82 COO-08C			
C00-08A03 39U Vertical cable organizer 82 C00-08A04 42U Vertical cable organizer 82 C00-08A05 45U Vertical cable organizer 82 C00-08A07 45U Vertical cable organizer 82 C00-08A07 47U Vertical cable organizer 82 C00-08801 16U Vertical cable organizer 82 C00-08802 20U Vertical cable organizer 82 C00-08803 22U Vertical cable organizer 82 C00-08804 26U Vertical cable organizer 82 C00-08805 32U Vertical cable organizer 82 C00-08807 39U Vertical cable organizer 82 C00-08808 32U Vertical cable organizer 82 C00-08809 42U Vertical cable organizer 82 C00-08801 45U Vertical cable organizer 82 C00-08802 32U Vertical cable organizer 82 C00-08803 32U Vertical cable organizer 82 C00-08801 45U Vertical cable organizer 82 C00-08802 32U Vertical cable organizer 82 C00-080			
COO-08A05 42U Vertical cable organizer 82 COO-08A05 43U Vertical cable organizer 82 COO-08A06 45U Vertical cable organizer 82 COO-08A07 47U Vertical cable organizer 82 COO-08801 16U Vertical cable organizer 82 COO-08802 20U Vertical cable organizer 82 COO-08803 22U Vertical cable organizer 82 COO-08804 26U Vertical cable organizer 82 COO-08805 32U Vertical cable organizer 82 COO-08806 36U Vertical cable organizer 82 COO-08807 42U Vertical cable organizer 82 COO-08808 42U Vertical cable organizer 82 COO-08809 42U Vertical cable organizer 82 COO-08801 45U Vertical cable organizer 82 COO-08C02 36U Vertical cable organizer 82 COO-08C03 39U Vertical cable organizer 82 COO-08C04 42U Vertical cable organizer 82 COO-08C05 45U Vertical cable organizer 82 COO-08C		3	
COO-08A05 44U Vertical cable organizer 82 COO-08A07 45U Vertical cable organizer 82 COO-08A07 17U Vertical cable organizer 82 COO-08B01 16U Vertical cable organizer 82 COO-08B02 20U Vertical cable organizer 82 COO-08B03 32U Vertical cable organizer 82 COO-08B04 25U Vertical cable organizer 82 COO-08B05 32U Vertical cable organizer 82 COO-08B06 32U Vertical cable organizer 82 COO-08B07 39U Vertical cable organizer 82 COO-08B08 4U Vertical cable organizer 82 COO-08B09 45U Vertical cable organizer 82 COO-08B01 45U Vertical cable organizer 82 COO-08C03 39U Vertical cable organizer 82 COO-08C04 42U Vertical cable organizer 82 COO-08C03 39U Vertical cable organizer 82 COO-08C04 42U Vertical cable organizer 82 COO-08C05 44U Vertical cable organizer 82 COO-08D0		-	
COO-08A00 45U Vertical cable organizer 82 COO-08A07 47U Vertical cable organizer 82 COO-08B01 16U Vertical cable organizer 82 COO-08B02 20U Vertical cable organizer 82 COO-08B03 22U Vertical cable organizer 82 COO-08B04 26U Vertical cable organizer 82 COO-08B05 36U Vertical cable organizer 82 COO-08B07 39U Vertical cable organizer 82 COO-08B08 34U Vertical cable organizer 82 COO-08B09 44U Vertical cable organizer 82 COO-08B09 45U Vertical cable organizer 82 COO-08B01 47U Vertical cable organizer 82 COO-08B01 47U Vertical cable organizer 82 COO-08B02 36U Vertical cable organizer 82 COO-08B03 39U Vertical cable organizer 82 COO-08B03 39U Vertical cable organizer 82 COO-08B03 39U Vertical cable organizer 82 COO-08B03 39U Vertical cable organizer 82 COO-08B			
CO0-08801 47U Vertical cable organizer 82 CO0-08802 20U Vertical cable organizer 82 CO0-08803 22U Vertical cable organizer 82 CO0-08804 25U Vertical cable organizer 82 CO0-08805 32U Vertical cable organizer 82 CO0-08806 35U Vertical cable organizer 82 CO0-08807 39U Vertical cable organizer 82 CO0-08808 42U Vertical cable organizer 82 CO0-08809 42U Vertical cable organizer 82 CO0-08809 45U Vertical cable organizer 82 CO0-08809 45U Vertical cable organizer 82 CO0-08801 45U Vertical cable organizer 82 CO0-08801 35U Vertical cable organizer 82 CO0-08020 36U Vertical cable organizer 82 CO0-08020 36U Vertical cable organizer 82 CO0-08020 45U Vertical cable organizer 82 CO0-08020 45U Vertical cable organizer 82 CO0-08020 45U Vertical cable organizer 82 CO0-080			
C00-08801 16U Vertical cable organizer 82 C00-08802 20U Vertical cable organizer 82 C00-08803 22U Vertical cable organizer 82 C00-08804 26U Vertical cable organizer 82 C00-08805 32U Vertical cable organizer 82 C00-08806 36U Vertical cable organizer 82 C00-08807 39U Vertical cable organizer 82 C00-08808 42U Vertical cable organizer 82 C00-08809 44U Vertical cable organizer 82 C00-08801 47U Vertical cable organizer 82 C00-08801 47U Vertical cable organizer 82 C00-08C01 32U Vertical cable organizer 82 C00-08C02 36U Vertical cable organizer 82 C00-08C03 39U Vertical cable organizer 82 C00-08C04 45U Vertical cable organizer 82 C00-08C05 45U Vertical cable organizer 82 C00-08C07 47U Vertical cable organizer 82 C00-08D03 39U Vertical cable organizer 82 C00-08D04 45U Vertical cable organizer 82 C			
COO-08802 20U Vertical cable organizer 82 COO-08803 22U Vertical cable organizer 82 COO-08805 35U Vertical cable organizer 82 COO-08806 36U Vertical cable organizer 82 COO-08807 39U Vertical cable organizer 82 COO-08808 42U Vertical cable organizer 82 COO-08809 42U Vertical cable organizer 82 COO-08801 45U Vertical cable organizer 82 COO-08810 45U Vertical cable organizer 82 COO-08811 47U Vertical cable organizer 82 COO-08C01 32U Vertical cable organizer 82 COO-08C02 36U Vertical cable organizer 82 COO-08C03 39U Vertical cable organizer 82 COO-08C04 42U Vertical cable organizer 82 COO-08C05 45U Vertical cable organizer 82 COO-08C06 47U Vertical cable organizer 82 COO-08C07 47U Vertical cable organizer 82 COO-08C09 39U Vertical cable organizer 82 COO-08C		3	
CO0-08803 22U Vertical cable organizer 82 CO0-08804 26U Vertical cable organizer 82 CO0-08805 32U Vertical cable organizer 82 CO0-08807 39U Vertical cable organizer 82 CO0-08808 42U Vertical cable organizer 82 CO0-08809 42U Vertical cable organizer 82 CO0-08809 44U Vertical cable organizer 82 CO0-08810 45U Vertical cable organizer 82 CO0-08811 47U Vertical cable organizer 82 CO0-08C01 32U Vertical cable organizer 82 CO0-08C02 36U Vertical cable organizer 82 CO0-08C03 39U Vertical cable organizer 82 CO0-08C04 42U Vertical cable organizer 82 CO0-08C05 44U Vertical cable organizer 82 CO0-08C06 45U Vertical cable organizer 82 CO0-08C07 47U Vertical cable organizer 82 CO0-08D03 39U Vertical cable organizer 82 CO0-08D04 42U Vertical cable organizer 82 CO0-08D			
CO0-08804 26U Vertical cable organizer 82 CO0-08805 32U Vertical cable organizer 82 CO0-08807 36U Vertical cable organizer 82 CO0-08808 42U Vertical cable organizer 82 CO0-08809 44U Vertical cable organizer 82 CO0-08810 45U Vertical cable organizer 82 CO0-08811 47U Vertical cable organizer 82 CO0-08C01 32U Vertical cable organizer 82 CO0-08C02 36U Vertical cable organizer 82 CO0-08C03 39U Vertical cable organizer 82 CO0-08C04 42U Vertical cable organizer 82 CO0-08C05 44U Vertical cable organizer 82 CO0-08C06 45U Vertical cable organizer 82 CO0-08C07 47U Vertical cable organizer 82 CO0-08D03 39U Vertical cable organizer 82 CO0-08D04 36U Vertical cable organizer 82 CO0-08D05 4U Vertical cable organizer 82 CO0-08D06 45U Vertical cable organizer 82 CO0-08D0			
CO0-08805 32U Vertical cable organizer 82 CO0-08807 39U Vertical cable organizer 82 CO0-08808 42U Vertical cable organizer 82 CO0-08809 44U Vertical cable organizer 82 CO0-088101 45U Vertical cable organizer 82 CO0-08811 47U Vertical cable organizer 82 CO0-08801 32U Vertical cable organizer 82 CO0-08C01 32U Vertical cable organizer 82 CO0-08C02 36U Vertical cable organizer 82 CO0-08C03 39U Vertical cable organizer 82 CO0-08C04 42U Vertical cable organizer 82 CO0-08C05 44U Vertical cable organizer 82 CO0-08C06 45U Vertical cable organizer 82 CO0-08C07 47U Vertical cable organizer 82 CO0-08D00 36U Vertical cable organizer 82 CO0-08D01 32U Vertical cable organizer 82 CO0-08D02 42U Vertical cable organizer 82 CO0-08D03 39U Vertical cable organizer 82 CO0-08		, and the second	
C00-08806 36U Vertical cable organizer 82 C00-08807 39U Vertical cable organizer 82 C00-08808 42U Vertical cable organizer 82 C00-08809 44U Vertical cable organizer 82 C00-08810 45U Vertical cable organizer 82 C00-08811 47U Vertical cable organizer 82 C00-08C01 32U Vertical cable organizer 82 C00-08C02 36U Vertical cable organizer 82 C00-08C03 39U Vertical cable organizer 82 C00-08C04 42U Vertical cable organizer 82 C00-08C05 44U Vertical cable organizer 82 C00-08C06 45U Vertical cable organizer 82 C00-08D07 47U Vertical cable organizer 82 C00-08D01 32U Vertical cable organizer 82 C00-08D02 36U Vertical cable organizer 82 C00-08D03 39U Vertical cable organizer 82 C00-08D04 42U Vertical cable organizer 82 C00-08D05 44U Vertical cable organizer 82 C00-08D06 45U Vertical cable organizer 82 C			
C00-08807 39U Vertical cable organizer 82 C00-08808 42U Vertical cable organizer 82 C00-08809 44U Vertical cable organizer 82 C00-08810 45U Vertical cable organizer 82 C00-08C01 35U Vertical cable organizer 82 C00-08C01 32U Vertical cable organizer 82 C00-08C03 39U Vertical cable organizer 82 C00-08C03 39U Vertical cable organizer 82 C00-08C04 42U Vertical cable organizer 82 C00-08C05 44U Vertical cable organizer 82 C00-08C06 45U Vertical cable organizer 82 C00-08C07 47U Vertical cable organizer 82 C00-08D01 32U Vertical cable organizer 82 C00-08D02 36U Vertical cable organizer 82 C00-08D03 39U Vertical cable organizer 82 C00-08D04 42U Vertical cable organizer 82 C00-08D05 44U Vertical cable organizer 82 C00-08D06 45U Vertical cable organizer 82 C00-08D07 47U Vertical cable organizer 82 C		, and the second	
C00-08808 42U Vertical cable organizer 82 C00-08809 44U Vertical cable organizer 82 C00-08810 45U Vertical cable organizer 82 C00-08011 47U Vertical cable organizer 82 C00-08C01 32U Vertical cable organizer 82 C00-08C02 36U Vertical cable organizer 82 C00-08C03 39U Vertical cable organizer 82 C00-08C04 42U Vertical cable organizer 82 C00-08C05 44U Vertical cable organizer 82 C00-08C06 45U Vertical cable organizer 82 C00-08C07 47U Vertical cable organizer 82 C00-08D01 32U Vertical cable organizer 82 C00-08D02 36U Vertical cable organizer 82 C00-08D03 39U Vertical cable organizer 82 C00-08D04 42U Vertical cable organizer 82 C00-08D05 44U Vertical cable organizer 82 C00-08D06 45U Vertical cable organizer 82 C00-08D07 47U Vertical cable organizer 82 C00-08B00 45U Vertical cable organizer 82 C		•	
C00-08809 44U Vertical cable organizer 82 C00-08B10 45U Vertical cable organizer 82 C00-08C01 32U Vertical cable organizer 82 C00-08C02 36U Vertical cable organizer 82 C00-08C03 39U Vertical cable organizer 82 C00-08C04 42U Vertical cable organizer 82 C00-08C05 44U Vertical cable organizer 82 C00-08C06 45U Vertical cable organizer 82 C00-08C07 47U Vertical cable organizer 82 C00-08C07 47U Vertical cable organizer 82 C00-08D03 39U Vertical cable organizer 82 C00-08D04 42U Vertical cable organizer 82 C00-08D05 44U Vertical cable organizer 82 C00-08D06 45U Vertical cable organizer 82 C00-08D07 47U Vertical cable organizer 82 C00-08D08 42U Vertical cable organizer 82 C00-08D07 47U Vertical cable organizer 82 C00-08E01 45U Vertical cable organizer 82 C00-08E02 Cabinet top entry connection module (300x65 mm) 82			
C00-08810 45U Vertical cable organizer 82 C00-08B11 47U Vertical cable organizer 82 C00-08C01 32U Vertical cable organizer 82 C00-08C02 36U Vertical cable organizer 82 C00-08C03 39U Vertical cable organizer 82 C00-08C04 42U Vertical cable organizer 82 C00-08C05 44U Vertical cable organizer 82 C00-08C06 45U Vertical cable organizer 82 C00-08C07 47U Vertical cable organizer 82 C00-08D01 32U Vertical cable organizer 82 C00-08D02 36U Vertical cable organizer 82 C00-08D03 39U Vertical cable organizer 82 C00-08D04 42U Vertical cable organizer 82 C00-08D05 44U Vertical cable organizer 82 C00-08D06 45U Vertical cable organizer 82 C00-08D07 47U Vertical cable organizer 82 C00-08D06 45U Vertical cable organizer 82 C00-08D07 47U Vertical cable organizer 82 C00-08E01 Cabinet top entry connection module (300x65 mm) 82			
C00-08B11 47U Vertical cable organizer 82 C00-08C01 32U Vertical cable organizer 82 C00-08C02 36U Vertical cable organizer 82 C00-08C03 39U Vertical cable organizer 82 C00-08C04 42U Vertical cable organizer 82 C00-08C05 44U Vertical cable organizer 82 C00-08C06 45U Vertical cable organizer 82 C00-08C07 47U Vertical cable organizer 82 C00-08D01 32U Vertical cable organizer 82 C00-08D03 36U Vertical cable organizer 82 C00-08D03 39U Vertical cable organizer 82 C00-08D04 42U Vertical cable organizer 82 C00-08D05 44U Vertical cable organizer 82 C00-08D06 45U Vertical cable organizer 82 C00-08D07 47U Vertical cable organizer 82 C00-08D07 47U Vertical cable organizer 82 C00-08E01 Cabinet top entry connection module (300x65 mm) 82 C00-08D01 Cable Organizer, 1U, Metal Hook 83 C00-09A01 Cable Organizer, 1U, Metal Hook 83 <			
C00-08C01 32U Vertical cable organizer 82 C00-08C02 36U Vertical cable organizer 82 C00-08C03 39U Vertical cable organizer 82 C00-08C04 42U Vertical cable organizer 82 C00-08C05 44U Vertical cable organizer 82 C00-08C06 45U Vertical cable organizer 82 C00-08C07 47U Vertical cable organizer 82 C00-08D01 32U Vertical cable organizer 82 C00-08D02 36U Vertical cable organizer 82 C00-08D03 39U Vertical cable organizer 82 C00-08D04 42U Vertical cable organizer 82 C00-08D05 44U Vertical cable organizer 82 C00-08D06 45U Vertical cable organizer 82 C00-08D07 47U Vertical cable organizer 82 C00-08D07 47U Vertical cable organizer 82 C00-08E01 Cabinet top entry connection module (300x65 mm) 82 C00-08E02 Cabinet top entry connection module (300x65 mm) 82 C00-09A01 Cable Organizer, 1U, Metal Hook 83 C00-09A07 Cable Organizer, 1U, Metal Hook, Solid Pa			
C00-08C02 36U Vertical cable organizer 82 C00-08C03 39U Vertical cable organizer 82 C00-08C04 42U Vertical cable organizer 82 C00-08C05 44U Vertical cable organizer 82 C00-08C06 45U Vertical cable organizer 82 C00-08C07 47U Vertical cable organizer 82 C00-08D01 32U Vertical cable organizer 82 C00-08D02 36U Vertical cable organizer 82 C00-08D03 39U Vertical cable organizer 82 C00-08D04 42U Vertical cable organizer 82 C00-08D05 44U Vertical cable organizer 82 C00-08D06 45U Vertical cable organizer 82 C00-08D07 47U Vertical cable organizer 82 C00-08E01 Cabinet top entry connection module (300x65 mm) 82 C00-08E02 Cabinet top entry connection module (300x65 mm) 82 C00-09A01 Cable Organizer, 1U, Plastic Hook 83 C00-09A02 Cable Organizer, 1U, Metal Hook, Solid Panel 83 C00-09A09 Cable Organizer, 1U, Metal Hook 83 C00-09A09 Cable Organizer, 1U,		3	
C00-08C03 39U Vertical cable organizer 82 C00-08C04 42U Vertical cable organizer 82 C00-08C05 44U Vertical cable organizer 82 C00-08C06 45U Vertical cable organizer 82 C00-08C07 47U Vertical cable organizer 82 C00-08D01 32U Vertical cable organizer 82 C00-08D02 36U Vertical cable organizer 82 C00-08D03 39U Vertical cable organizer 82 C00-08D04 42U Vertical cable organizer 82 C00-08D05 44U Vertical cable organizer 82 C00-08D06 45U Vertical cable organizer 82 C00-08D07 47U Vertical cable organizer 82 C00-08D07 47U Vertical cable organizer 82 C00-08E01 Cabinet top entry connection module (300x65 mm) 82 C00-08E02 Cabinet top entry connection module (300x65 mm) 82 C00-09A01 Cable Organizer, 1U, Plastic Hook 83 C00-09A02 Cable Organizer, 1U, Metal Hook 83 C00-09A09 Cable Organizer, 1U, Metal Hook 83 C00-09A09 Cable Organizer, 1U, Metal Hook </td <td></td> <td>-</td> <td></td>		-	
C00-08C04 42U Vertical cable organizer 82 C00-08C05 44U Vertical cable organizer 82 C00-08C06 45U Vertical cable organizer 82 C00-08C07 47U Vertical cable organizer 82 C00-08D01 32U Vertical cable organizer 82 C00-08D02 36U Vertical cable organizer 82 C00-08D03 39U Vertical cable organizer 82 C00-08D04 42U Vertical cable organizer 82 C00-08D05 44U Vertical cable organizer 82 C00-08D06 45U Vertical cable organizer 82 C00-08D07 47U Vertical cable organizer 82 C00-08D01 Cabinet top entry connection module (300x65 mm) 82 C00-08E02 Cabinet top entry connection module (300x65 mm) 82 C00-09A01 Cable Organizer, 1U, Plastic Hook 83 C00-09A02 Cable Organizer, 1U, Metal Hook 83 C00-09A09 Cable Organizer, 1U, Metal Hook, Solid Panel 83 C00-09A09 Cable Organizer, 1U, Metal Hook 83 C00-09A09 Cable Organizer, 1U, Metal Hook 83 C00-09A09 Cable Organize		3	
C00-08C05 44U Vertical cable organizer 82 C00-08C06 45U Vertical cable organizer 82 C00-08C07 47U Vertical cable organizer 82 C00-08D01 32U Vertical cable organizer 82 C00-08D02 36U Vertical cable organizer 82 C00-08D03 39U Vertical cable organizer 82 C00-08D04 42U Vertical cable organizer 82 C00-08D05 44U Vertical cable organizer 82 C00-08D06 45U Vertical cable organizer 82 C00-08D07 47U Vertical cable organizer 82 C00-08E01 Cabinet top entry connection module (300x65 mm) 82 C00-08E02 Cabinet top entry connection module (300x65 mm) 82 C00-09A01 Cable Organizer, 1U, Plastic Hook 83 C00-09A02 Cable Organizer, 1U, Metal Hook 83 C00-09A07 Cable Organizer, 1U, Metal Hook, Solid Panel 83 C00-09A09 Cable Organizer, 1U, Metal Hook 83		•	
C00-08C06 45U Vertical cable organizer 82 C00-08C07 47U Vertical cable organizer 82 C00-08D01 32U Vertical cable organizer 82 C00-08D02 36U Vertical cable organizer 82 C00-08D03 39U Vertical cable organizer 82 C00-08D04 42U Vertical cable organizer 82 C00-08D05 44U Vertical cable organizer 82 C00-08D06 45U Vertical cable organizer 82 C00-08D07 47U Vertical cable organizer 82 C00-08E01 Cabinet top entry connection module (300x65 mm) 82 C00-08E02 Cabinet top entry connection module (300x65 mm) 82 C00-09A01 Cable Organizer, 1U, Plastic Hook 83 C00-09A02 Cable Organizer, 1U, Metal Hook 83 C00-09A07 Cable Organizer, 1U, Metal Hook, Solid Panel 83 C00-09A09 Cable Organizer, 1U, Metal Hook 83 C00-09A09 Cable Organizer, 1U, Metal Hook 83		-	
C00-08C07 47U Vertical cable organizer 82 C00-08D01 32U Vertical cable organizer 82 C00-08D02 36U Vertical cable organizer 82 C00-08D03 39U Vertical cable organizer 82 C00-08D04 42U Vertical cable organizer 82 C00-08D05 44U Vertical cable organizer 82 C00-08D06 45U Vertical cable organizer 82 C00-08D07 47U Vertical cable organizer 82 C00-08E01 Cabinet top entry connection module (300x65 mm) 82 C00-08E02 Cabinet top entry connection module (300x65 mm) 82 C00-09A01 Cable Organizer, 1U, Plastic Hook 83 C00-09A02 Cable Organizer, 1U, Metal Hook 83 C00-09A07 Cable Organizer, 1U, Metal Hook, Solid Panel 83 C00-09A09 Cable Organizer, 1U, Metal Hook 83			
C00-08D01 32U Vertical cable organizer 82 C00-08D02 36U Vertical cable organizer 82 C00-08D03 39U Vertical cable organizer 82 C00-08D04 42U Vertical cable organizer 82 C00-08D05 44U Vertical cable organizer 82 C00-08D06 45U Vertical cable organizer 82 C00-08D07 47U Vertical cable organizer 82 C00-08E01 Cabinet top entry connection module (300x65 mm) 82 C00-08E02 Cabinet top entry connection module (300x65 mm) 82 C00-09A01 Cable Organizer, 1U, Plastic Hook 83 C00-09A02 Cable Organizer, 1U, Metal Hook 83 C00-09A07 Cable Organizer, 1U, Metal Hook, Solid Panel 83 C00-09A09 Cable Organizer, 1U, Metal Hook 83		3	
C00-08D02 36U Vertical cable organizer 82 C00-08D03 39U Vertical cable organizer 82 C00-08D04 42U Vertical cable organizer 82 C00-08D05 44U Vertical cable organizer 82 C00-08D06 45U Vertical cable organizer 82 C00-08D07 47U Vertical cable organizer 82 C00-08E01 Cabinet top entry connection module (300x65 mm) 82 C00-08E02 Cabinet top entry connection module (300x65 mm) 82 C00-09A01 Cable Organizer, 1U, Plastic Hook 83 C00-09A02 Cable Organizer, 1U, Metal Hook 83 C00-09A17 Cable Organizer, 1U, Metal Hook, Solid Panel 83 C00-09A09 Cable Organizer, 1U, Metal Hook 83		-	
C00-08D03 39U Vertical cable organizer 82 C00-08D04 42U Vertical cable organizer 82 C00-08D05 44U Vertical cable organizer 82 C00-08D06 45U Vertical cable organizer 82 C00-08D07 47U Vertical cable organizer 82 C00-08E01 Cabinet top entry connection module (300x65 mm) 82 C00-08E02 Cabinet top entry connection module (300x65 mm) 82 C00-09A01 Cable Organizer, 1U, Plastic Hook 83 C00-09A02 Cable Organizer, 1U, Metal Hook 83 C00-09A17 Cable Organizer, 1U, Metal Hook, Solid Panel 83 C00-09A09 Cable Organizer, 1U, Metal Hook 83		5	
C00-08D04 42U Vertical cable organizer 82 C00-08D05 44U Vertical cable organizer 82 C00-08D06 45U Vertical cable organizer 82 C00-08D07 47U Vertical cable organizer 82 C00-08E01 Cabinet top entry connection module (300x65 mm) 82 C00-08E02 Cabinet top entry connection module (300x65 mm) 82 C00-09A01 Cable Organizer, 1U, Plastic Hook 83 C00-09A02 Cable Organizer, 1U, Metal Hook 83 C00-09A17 Cable Organizer, 1U, Metal Hook, Solid Panel 83 C00-09A09 Cable Organizer, 1U, Metal Hook 83			
C00-08D05 44U Vertical cable organizer 82 C00-08D06 45U Vertical cable organizer 82 C00-08D07 47U Vertical cable organizer 82 C00-08E01 Cabinet top entry connection module (300x65 mm) 82 C00-08E02 Cabinet top entry connection module (300x65 mm) 82 C00-09A01 Cable Organizer, 1U, Plastic Hook 83 C00-09A02 Cable Organizer, 1U, Metal Hook 83 C00-09A17 Cable Organizer, 1U, Metal Hook, Solid Panel 83 C00-09A09 Cable Organizer, 1U, Metal Hook 83			
C00-08D06 45U Vertical cable organizer 82 C00-08D07 47U Vertical cable organizer 82 C00-08E01 Cabinet top entry connection module (300x65 mm) 82 C00-08E02 Cabinet top entry connection module (300x65 mm) 82 C00-09A01 Cable Organizer, 1U, Plastic Hook 83 C00-09A02 Cable Organizer, 1U, Metal Hook 83 C00-09A17 Cable Organizer, 1U, Metal Hook, Solid Panel 83 C00-09A09 Cable Organizer, 1U, Metal Hook 83			
C00-08D07 47U Vertical cable organizer 82 C00-08E01 Cabinet top entry connection module (300x65 mm) 82 C00-08E02 Cabinet top entry connection module (300x65 mm) 82 C00-09A01 Cable Organizer, 1U, Plastic Hook 83 C00-09A02 Cable Organizer, 1U, Metal Hook 83 C00-09A17 Cable Organizer, 1U, Metal Hook, Solid Panel 83 C00-09A09 Cable Organizer, 1U, Metal Hook 83		3	
C00-08E01 Cabinet top entry connection module (300x65 mm) C00-08E02 Cabinet top entry connection module (300x65 mm) 82 C00-09A01 Cable Organizer, 1U, Plastic Hook C00-09A02 Cable Organizer, 1U, Metal Hook C00-09A17 Cable Organizer, 1U, Metal Hook, Solid Panel C00-09A09 Cable Organizer, 1U, Metal Hook 83 C00-09A09 Cable Organizer, 1U, Metal Hook 83			
C00-08E02Cabinet top entry connection module (300x65 mm)82C00-09A01Cable Organizer, 1U, Plastic Hook83C00-09A02Cable Organizer, 1U, Metal Hook83C00-09A17Cable Organizer, 1U, Metal Hook, Solid Panel83C00-09A09Cable Organizer, 1U, Metal Hook83			
C00-09A01Cable Organizer, 1U, Plastic Hook83C00-09A02Cable Organizer, 1U, Metal Hook83C00-09A17Cable Organizer, 1U, Metal Hook, Solid Panel83C00-09A09Cable Organizer, 1U, Metal Hook83			
C00-09A02 Cable Organizer, 1U, Metal Hook C00-09A17 Cable Organizer, 1U, Metal Hook, Solid Panel C00-09A09 Cable Organizer, 1U, Metal Hook 83 83			
C00-09A17 Cable Organizer, 1U, Metal Hook, Solid Panel 83 C00-09A09 Cable Organizer, 1U, Metal Hook 83			
C00-09A09 Cable Organizer, 1U, Metal Hook 83	C00-09A02		83
3	C00-09A17	Cable Organizer, 1U, Metal Hook, Solid Panel	
C00-09A18 Cable Organizer, 1U, Metal Hook, Solid Panel 83		Cable Organizer, 1U, Metal Hook	
	C00-09A18	Cable Organizer, 1U, Metal Hook, Solid Panel	83

HCS P/N	Description	Page No
C00-09A13	Cable Organizer, 1U, Metal Hook, Brushed	83
C00-09A07	Cable Organizer Tray, 1U, Brushed,No Hook	83
C00-09A03	Cable Organizer, 2U, Metal Hook	83
C00-09A10	Cable Organizer, 2U, Metal Hook	83
C00-09A06	Cable Organizer Tray, 1/2U, With Brush And Clamping, No Hook	83
C00-09A12	Cable Organizer Tray, 1U, With Brush And Clamping, No Hook	83
C00-09B01	1U D=400Mm Depth Cable Organizer	83
C00-09B02	1U D=600Mm Depth Cable Organizer	83
C00-09B03	1U D=800Mm Depth Cable Organizer	83
C00-09B04	1U D=1000Mm Depth Cable Organizer	83
C00-09C01	Ring, 1U (44X44mm), Metal Hook	83
C00-09C02	Ring, 1U (44X88mm), Metal Hook	83
C00-09C03	Ring, 2U (88X88mm), Metal Hook	83
C00-10A01	1U 19" Blank Panel	84
C00-10A02	2U 19" Blank Panel	84
C00-10A03	3U 19" Blank Panel	84
C00-10A04	4U 19" Blank Panel	84
C00-10A05	5U 19" Blank Panel	84
C00-10A06	6U 19" Blank Panel	84
C00-10B01	1U 19" Blank Panel, vented	84
C00-10B02	2U 19" Blank Panel, vented	84
C00-10B03	3U 19" Blank Panel, vented	84
C00-10C01	Cable entry hole cover, metal, for wall mount cabinets	84
C00-10C02	Cable entry hole cover, metal, adjustable, for wall mount cabinets	84
C00-10C03	Cable entry hole cover, brush type, for wall mount cabinets	84
C00-10D01	Cable entry hole cover, metal, for free standing cabinets	84
C00-10D02	Cable entry hole cover, perforated metal, for free standing cabinets	84
C00-10D03	Cable entry hole cover, brush type, for free standing cabinets, 100x320 mm	84
C00-10D04	Cable entry hole cover, brush type, for free standing cabinets, 320x320 mm	84
C00-10D05	Brush for cable entry hole cover, for free standing cabinets, 100X320 mm	84
C00-06A01	Grounding kit for wall mounting cabinets.	85
C00-06A02	Grounding kit for free standing cabinets.	85
C00-06A03	Grounding kit for server cabinets.	85
C00-06B01	19" Earthing Leads And Potential Equalisation Bar,	85
C00-06B02	19" Earthing Leads And Potential Equalisation Bar,	85
C00-06B03	19" Earthing Leads And Potential Equalisation Bar,	85
C00-07A01	Lighting Kit, manuel, with on/off switch	85
C00-07B01	Lighting Kit, automatic, with on/off switch	85
C00-11A01	Plinth, 100 mm	85
C00-11A02	Plinth, 100 mm	85
C00-11A03	Plinth, 100 mm	85
C00-11A04	Plinth, 100 mm	85
C00-11A05	Plinth, 100 mm	85
C00-12A01	Cabinet baying kit, galvanized	86
C00-12A02	Cabinet L-form bottom chasis floor fixing kit, M8.	86
C00-12B01	Cabinet top chasis - U form ceiling fixing kit, galvanized, width = 600 mm cabinets	86
C00-12B02	Cabinet top chasis - U form ceiling fixing kit, galvanized, width = 800 mm cabinets	86
C00-12C01	Cabinet bottom chasis - Z form floor earthquake set, width = 600 mm cabinets	86
C00-12C02	Cabinet bottom chasis - Z form floor earthquake set, width = 800 mm cabinets	86
C00-12C03	Cabinet bottom chasis - Z form floor earthquake set, width = 1000 mm cabinets	86
C00-12D01	Cabinet bottom chasis raised floor fixing kit, width = 600 mm cabinets	86
C00-12D02	Cabinet bottom chasis raised floor fixing kit, width = 800 mm cabinets	86
C00-12D03	Cabinet bottom chasis raised floor fixing kit, width = 1000 mm cabinets	86